## **Tanaka**

# Parts Catalog


## Engine Drill

**Model: TED-232** 

Units Prior To Serial No. K 164845

- FEATURES
- BENEFITS
- SPECIFICATIONS

#### CARBIDE TIP DRILL BITS



- Long Lasting and Dependable
  Can be resharpened or completely rebuilt if necessary.
- <u>**High Quality Carbide Compound**</u> For superior strength and durability.



\* Ideal for use in Tanaka Drills

- Rapid Chip Evacuation
   Special fluting provides a large chip storage area and prevents clogging.
- <u>Carbide Tipped</u>
  Will outlast and outperform normal wood-boring bits.

Drill Bit Description	Diameter	Length	Part #
Pole For treated wood	9/16"	12"	745102
used on poles, fencing,	11/16"	16"	745103
and beams.	13/16"	22"	745104
Wood For treated wood	9/16"	12"	745105
containing nails, staples,	11/16"	16"	745106
or other metal materials.	13/16"	22"	745107
Railroad For general	9/16"	12"	745108
purpose wood boring for	3/4"	12"	745109
landscaping.	5/8"	18"	745110
Masonry. For concrete,	1/4"	12"	745111
brick, stucco, and other	3/8"	12"	745112
stone materials.	1/2"	12"	745113

#### BULB/PLANT AUGER BITS



- Speeds up Planting by 500 Percent
- Can be Used for Many Purposes.



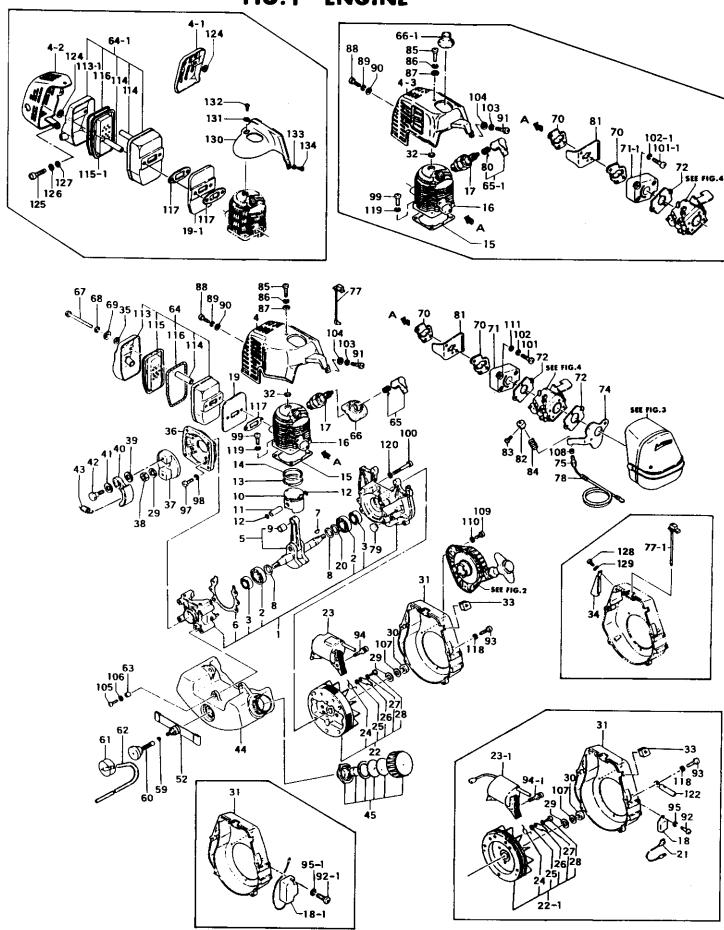
\* Ideal for use in Tanaka Drills

- <u>Leave Dirt in a Loose,</u>
   <u>Easy to Pack Condition.</u>
- Drill Holes in all Types of Soil.

Item No.	Diameter	Length
745201	3"	7"
745202	3"	12"
745203	3"	24"

All data and specifications are subject to change without notice.

FIG. 1 ENGINE

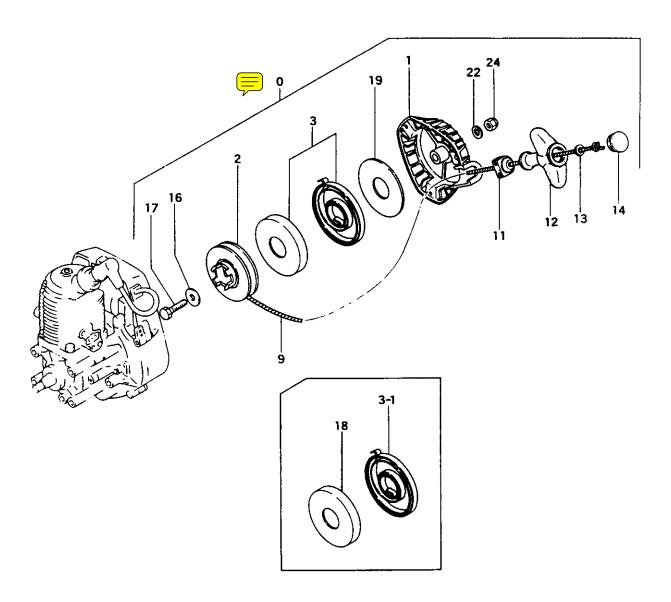


ar		///
REF NER PARTER	• • • • • • • • • • • • • • • • • • • •	SERIM NEA REMARKS
1-002   999-61800-10	DIMUFFLER PROTECTOR	1 2 2 1
1-004   738-0072V-21 1-005   048-00700-80 1-006   090-00601-20	MUFFLER PROTECTOR MUFFLER PROTECTOR MUFFLER PROTECTOR GCRANK SHAFT COMP. GCRANK CASE GASKET GCRANK CASE GASKET	1 R -E120423 1 R -F187720 1 F187721- 1 I -K163845 1 K163846-
1-008 1-009 1-010 1-011 031-00601-200 1-011 037-00601-200	WOOD-RUFF KEY 3X13X4.5 CRANK SHAFT WASHER 12.2X18 NEEDLE BEARING F-810 PISTON PISTON PIN PISTON PIN PISTON PIN CIRCLIP	
1-015   017-00601-203 1-016   002-0062T-800 1-017   018-00502-200	PISTON RING PISTON RING/TOP CYLINDER GASKET CYLINDER COMP. SPARK PLUG BM6A SPARK PLUG CJ8	1
1-018   159-21401-872 1-018   159-21401-872 1-019.1   133-00741-200	IGNITOR COMP. TTI-1E   IGNITOR COMP. TTI-1F   IGNITOR COMP. TTI-1F	1 R -C059929 -E059970 1 N -F187720 1 D F187721- 1 -C151400 1 N C151401-
1-020	GEAR SHAFT SHIN 0.10 GEAR SHAFT SHIN 0.15 GEAR SHAFT SHIN 0.20 GEAR SHAFT SHIN 0.30 IGNITOR LEAD WIRE CONP., R85M MAGNETO ROTOR ASS'Y	V V V V V V V V V V V V V V V V V V V
1-023,1 167-20763-800 1-023 167-21852-800 1-023 167-21852-800 1-023 167-21952-800	MAGNETO ROTOR ASS'Y IGNITION COIL COMP. IGNITION COIL COMP. IGNITION COIL COMP. IGNITION COIL COMP. STARTER PAWL SPRING	1 N C151401- -F187720 1 N -H118649 1 R -H118649 1 1 2 H118650-
1-026	STARTER PAWL SHIM 0.6T	2 2 1 -J132330 2 2 1 J132331-
1-032   102-01300-200	FAN CASE FAN CASE CYLINDER SHROUD COMP.	1
1-036   333-00602-200	FLASH PAN	1 P C151401- 1 N C151401- 2 1 R -C151400 C151401-
1-037 1-038 1-039 359-02103-200	CLUTCH FLANGE FLYWHEEL NUT 12 CLUTCH WASHER B	1 1 2 2

	NER PARTIER	4.4	SE RIPLIER REINARYS
PEF	PARTIER	PARMANE	SE RIMINER REIMARIN'S
1-040 1-041 1-042	290-00501-802   358-02103-200   357-00601-200		2 2 2 2
1-043 1-044 1-044 1-045 1-045 1-052	591-00601-200 591-00763-200 595-0062A-910 595-0062A-901		1 R -B226783 B226784-1 N -H118649
1-052 1-059 1-060 1-061 1-062 1-063	680-04019-210 678-00601-201 500-33202-205	RUBBER PIPE RUBBER PIPE CAP FUEL PIPE 3X5X190	H118650-
1-064,1 1-064,1 1-064,1 1-064	705-00763-920 705-00763-921		1 N -B226783 1 N -D048090 1 R -D048090 1 D048090 1 D048091- 1 -F172000
1-066,1	255-0062A-200 255-0062A-201 255-0062A-201	SPARK PLUG CAP ASS'Y SPARK PLUG RUBBER COVER SPARK PLUG RUBBER COVER SPARK PLUG RUBBER COVER SPARK PLUG RUBBER COVER SCREW 5X60	1 P F172001- -D300221 -E024900 -E024901-
1-068 1-069 1-070 1-071,1 1-071 1-072	404-0142A-801 404-0142A-200		2 2 1 1 1 N G196737 G196738-
1-074 1-075 1-077,1 1-077 1-077 1-077	894-01401-201 273-00601-900 170-00601-810 170-00801-810	AIR CLEANER BASE OUTER RECEIVER STOP BUTTON ASS'Y STOP BUTTON COMP. STOP BUTTON COMP. STOP BUTTON COMP.	1   -D074939   -F187720   F187721 -
1-078 1-079 1-080 1-081 1-082 1-083	599-00601-200	SPARK PLUG CAP SPRING FLASH PAN METAL	
1-084 1-085 1-086 1-087 1-088 1-089	688-11501-200 990-11050-141 992-10050-012 992-01050-011 990-11040-121 992-10040-012	S.WASHER 5 WASHER 5 SCREW 4X12	1 N C151401- 1 N C151401- 1 N C151401- 1 N C151401- 1 N C151401- 1 N C151401-
1-090 1-091 1-092.1 1-092 1-092 1-093	992-01040-011 990-11040-121 990-11040-181 990-11040-081 990-11040-081 990-11040-181	SCREW 4X12 SCREW 4X18 SCREW 4X8 SCREW 4X8	1 N C151401- 1 N C151401- -E059970 1 N E059971- 1 D F187721-
1-094,1 1-094 1-095,1 1-095 1-095		S. WASHER 4 S. Washer 4	2   -F187720 2   N   F187721- 2   -E059970 1   N   E059971- 1   D   F187721- 4

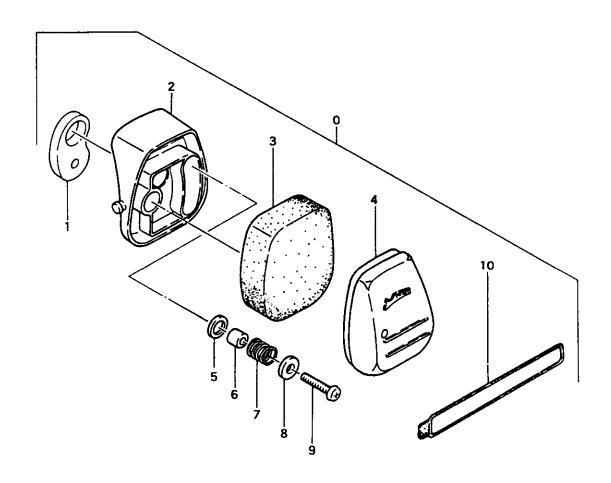
REF. NER PARTE	PARMANE	SERIANDER REMARKS
1-098   992-10050-0 1-099   990-11050-1 1-100   990-11050-2 1-101,1   990-11050-2 1-101   990-11050-2	2 S. VASHER 5 11 SCREV 5X16 1 SCREV 5X25 11 SCREV 5X24 2 SCREV 5X22 2 S. VASHER 5	4 4 4 2 2 N G196737 G196738- -G196737
1-103	1 SCREW 5X18	2 N G196738- 1 N C151401- 1 N C151401- 3 3 1
1-110   992-10040-0 1-111   992-00050-0 1-113,1   717-00763-8	1 SCREW 4X10 2 S.WASHER 4	1 3 3 2 N G196738- -B226783 1 N -C151400
1-113   717-00763-86 1-114   740-0062W-26 1-115,1   722-00763-86 1-115   722-00741-86	1 NUFFLER BODY B COMP. 2 NUFFLER BODY B COMP. 0 NUFFLER COLLAR 0 NUFFLER PARTITIVE PLATE 1 NUFFLER PLATE COMP. 0 ASBESTOS THREAD	1 R -D048090 D048091- 2 1 -C151400 C151401-
1-117	1 NUFFLER GASKET 1 NUFFLER GASKET 2 S. VASHER 4 2 S. VASHER 5 2 S. VASHER 5 0 CORD CLAMP COMP.	2 -C151400 C151401- 4 4 4 4 4 1 D F187721-
1-125   990-11040-10 1-126   992-10040-01 1-127   992-01040-01	1 SCREW 4X10	1 D C151401- 1 D C151401- 1 D C151401- 1 D C151401- 2 D C151401- 2 D C151401-
1-131   992-01050-01	1 SCREW 5X10 1 Washer 4	1 D C151401- 1 D C151401- 1 D C151401- 1 D C151401- 1 D C151401-

## FIG.2 RECOIL STARTER



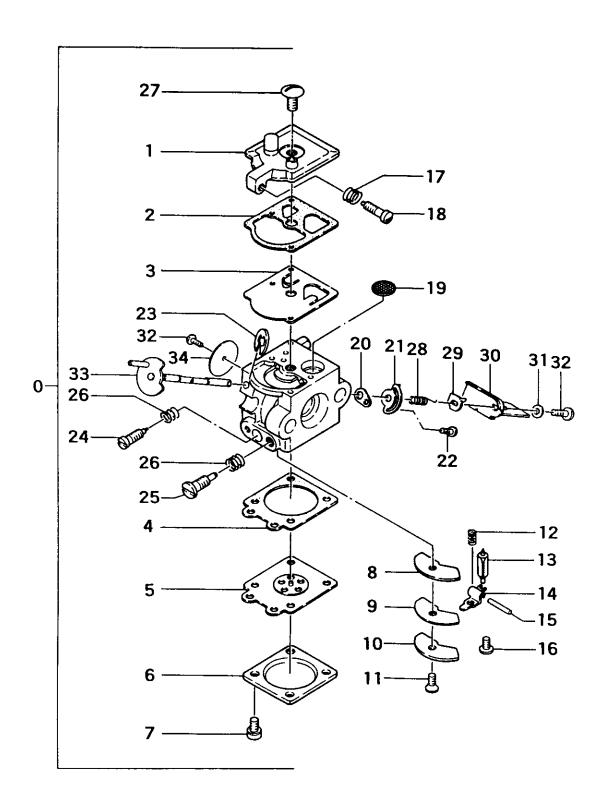
REF	MER PARMER	PARMAME	SERIANER REMARKS
2-000 2-001 2-002 2-003,1 2-003 2-009	772-00601-821 774-00601-806 779-00601-204	RECOIL STARTER ASS'Y RECOIL STARTER BODY COMP. STARTER ROPE REEL COMP. RECOIL SPRING RECOIL SPRING CASE ASS'Y	1 1 1 1 1 N = E261275 E261276-
2-011 2-012 2-013 2-014 2-016	780-00601-201 785-10207-201 992-01040-011 833-10207-200 992-08050-006	ROPE GUIDE STARTER HANDLE VASHER 4 STARTER HANDLE CAP SPECIAL VASHER 5	1 1 1 1 1 1
2-017 2-018 2-019 2-022 2-024	778-00601-201	RECOIL SPRING CASE RECOIL SPRING CASE COVER INNER TOOTHED WASHER 5	1 D E261276-

### FIG.3 AIR CLEANER



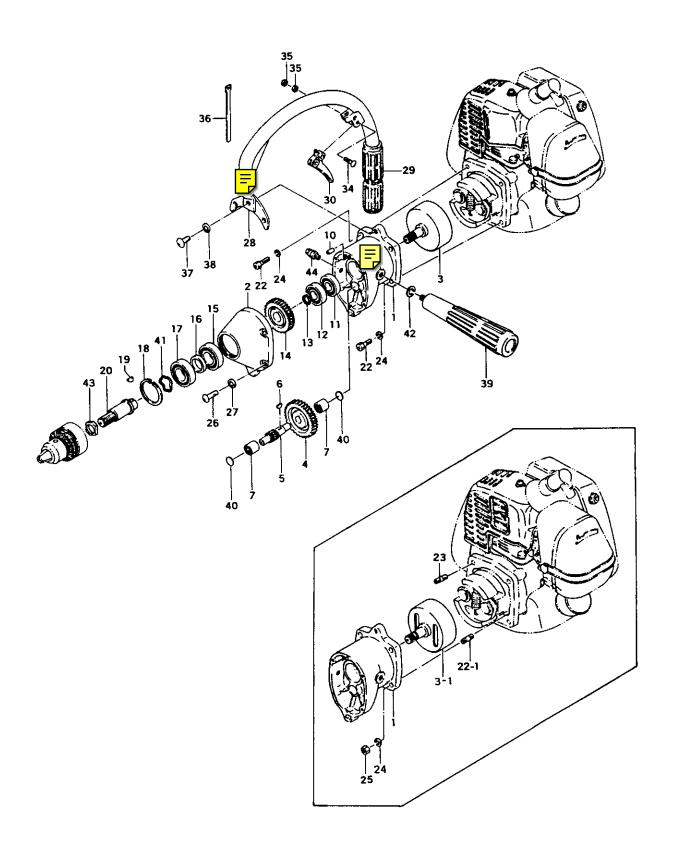
REF	NEP PARTER	PARTVANE	SERIANER REMARKS
3-000 3-001 3-002 3-003 3-004 3-005	431-00601-201 423-00601-203 444-00601-201 424-00601-202	AIR CLEANER ASS'Y CLEANER GASKET AIR CLEANER BODY CLEANER ELEMENT A CLEANER COVER SPECIAL VASHER/CLEANER	
3-006 3-007 3-008 3-009 3-010		SCREW 5X55	2 2 2 2 1

FIG.4 CARBURETOR



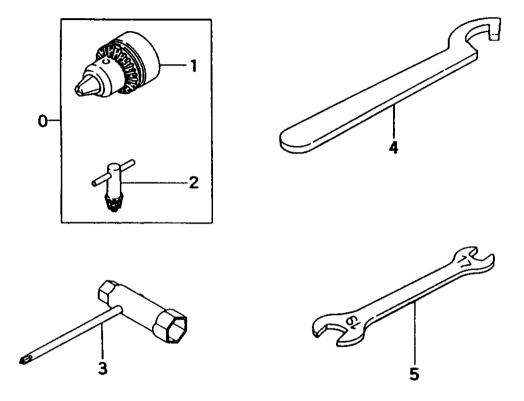
	<del>,</del>					· ·
aEF	NEP PARTER	PARWAME	_	Á	SERVENE	A REMARKS
4-000 4-000 4-001 4-002 4-003 4-004	455-25004-902   455-25022-901   575-25001-200   577-25001-200   576-25001-200	CARBURETOR ASS'Y CARBURETOR ASS'Y WA-12C PUMP BODY	1 1 1 1 1	R	-D048090 D048091-	
4-005 4-006 4-006 4-007 4-007 4-008	476-25008-200 478-25004-200 548-25014-201 548-25012-200		1 1 1 4 4 1	H		
4-009 4-010 4-011 4-012 4-013 4-014	523-25001-200	NEEDLE VALVE	1 1 1 1 1			
4-015 4-018 4-017 4-018 4-019 4-020	463-25008-200 462-25008-200 578-25001-200	HINGE PIN SET SCREW IDLE ADJUST SPRING IDLE ADJUST SCREW	1 1 1 1 1 1			
4-021 4-022 4-023 4-024 4-025 4-028	548-25004-200 489-25004-200 461-25001-200 460-25001-200		1 1 1 1 2			
4-027 4-028 4-029 4-030 4-031 4-032	490-25004-200 630-25004-201 549-25004-200	SET SCREW CONTROL LEVER SPRING GOVERNOR SPRING LEVER GOVERNOR LEVER SPECIAL WASHER SHUTTER SCREW	1 1 1 1 2			
4-033 4-034 4-034	488-25012-200	THROTTLE SHAFT COMP. THROTTLE VALVE THROTTLE VALVE	1	M		
						·
						;
	į					

## FIG.5 DRILL BODY



REF	NEP PARTIER	PARTHAME	/	Þ	SERIANDER PERMAPI <sup>S</sup>
5-001 5-002 5-003,1 5-003 5-003	002-32120-203 006-32120-204 226-32120-804 226-32120-805 226-32120-805		1 1 1 1 1		-J132330 -K079511 -K079511 K079512-
5-004 5-005 5-006 5-007 5-010 5-011	999-62091-211   999-05041-201		1 1 1 2 2 1		
5-012 5-013 5-014 5-015 5-016 5-017	993-50012-002 018-32120-200 999-61720-221 040-32120-201	BALL BEARING #6001, 28MM/OD STOP RING C-12 EX GEAR 4 BALL BEARING #7202B, 35MM/OD BEARING WASHER BALL BEARING #6202Z, 35MM/OD	1 1 1 1 1		
5-018 5-019 5-020 5-022,1 5-022 5-023	088-01008-200 022-32120-201 100-12000-200 990-23060-221	STOP RING C-35 IN WOOD-RUFF KEY 3X13X5 DRIVE SHAFT STUD BOLT 6X26 BOLT 6X22 W/PLUS STUD BOLT 6X30	1 1 1 2 4 2	N D	-E055570 E055571- E055571-
5-024 5-025 5-026 5-027 5-028	992-10060-012 991-01060-011 990-1+050-181 992-10050-012 258-32120-805 258-32120-806	NUT 8 SCREV 5X18	4 4 4 1 1 1	D	E055571- -K079511 K079512-
5-029 5-030 5-034 5-035 5-036 5-037	990-11050-221 991-01050-011	THROTTLE LEVER SCREV 5X22 HEX. NUT 5 VIRE CLANP BAND	1 1 1 2 2	į	
5-038 5-039 5-040 5-041 5-042 5-043	025-32120-200 992-09350-030 992-10100-012	HANDLE COMP. B GEAR VASHER VAVE VASHER B.B 35	1 1 2 1 1		-J132330
5-043 5-044	231-32175-200	GEAR SHAFT COLLAR B GREASE NIPPLE		P	J132331-

## FIG.6 TOOLS & OPTIONAL PARTS



REF	NER PARNER	PARTVANE	/	SERIA NER REMARKS
6-000 6-000 6-001 6-001 8-001 6-001	060-32120-910 060-32120-910		1 1 1 1 1 N 1 I	H248160 H248161- -E120423
6-002 6-002 6-002 6-002 6-003 6-004	061-32120-811 829-20000-800	CHUCK HANDLE COMP. CHUCK HANDLE COMP. CHUCK HANDLE COMP. COMBI. BOX SPANNER 13X19 ,PLUS SPECIAL WRENCH 31	1 1 N 1 I 1 1	-E120423 -H248160 -H248160 H248161-

#### FIG.7 MARKS













REF. NER PARTIER PARTIER	SERIANER REMARKS
7-001,1 906-32135-201 NAME PLATE 7-001,2 906-32135-202 NAME PLATE 7-001 950-32124-200 PROFORCE MARK A 7-002,1 929-0608A-200 SYMBOL MARK 7-002,2 929-0608A-201 SYMBOL MARK 7-002 906-32124-200 NAME PLATE	1 R -F135800 1 -H248160 1 N H248161- 1 R -F135800 1 -H248160 1 N H248161-