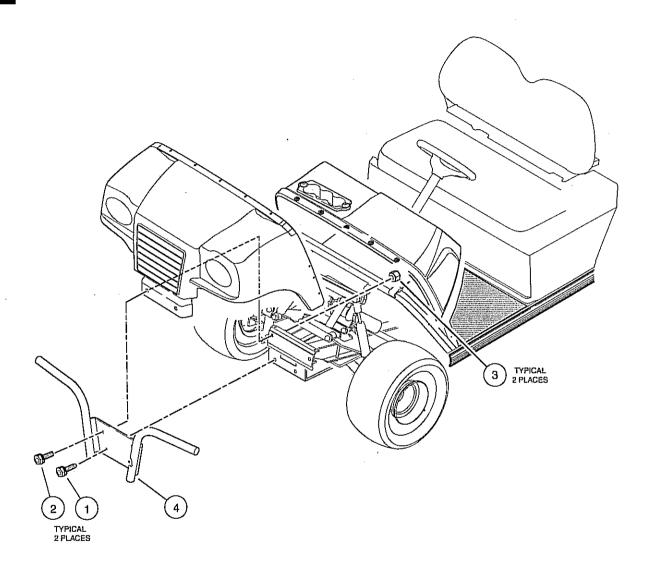


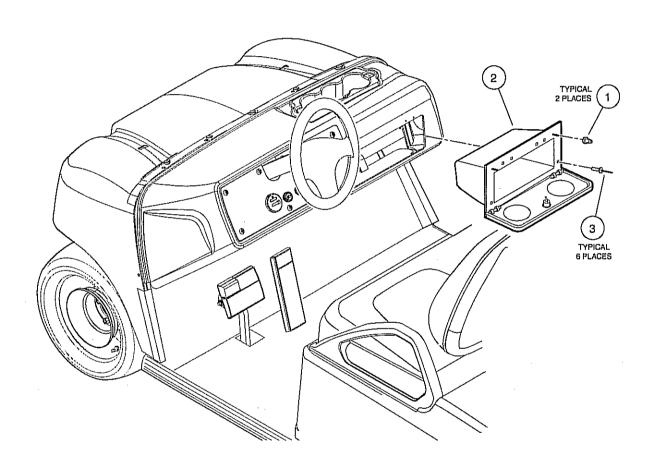
FRONT BODY

ITEM	PART NO.	DESCRIPTION	QTY
		1 2 3 4	
1	603 00 30-81	Floormat	1
2	603 00 32-40	Screw, 1/4-20 X 0.75 Hex-Head Cap	2
3	603 00 35-90	Screw, Tuflok Panel, 1/4	2
4	603 00 06-96	Screw, 1/4-20 X .75 Torx Pn Hd	5
5	603 00 07-29	Cap, 1/4" Plastic Screw Head	5
6	603 00 07-37	Washer, 1/4 ID Scalloped Plastic	5
7	603 00 32-72	Cowl, Orange	1
8	603 00 32-73	Dash	1
9	603 00 32-76	Support, Upper Cowl	1
10	603 00 32-79	Object Holder	1
11	603 00 32-89	Cowl Cover, Driver-Side	1
12	603 00 32-90	Cowl Cover, Passenger-Side	1
13 14	603 00 32-96 603 00 23-68	Rivet	3
15	531 30 71-52	Clip, Dash	3
16	603 00 00-54	Push Pin, Black	2 2
17	603 00 00-89	Locknut, 1/4-20 Nylon insert	2
l ''	000 00 00		-
		·	
		, · ·	
		·	
		·	
1.			
-	!		
	•		
		·	
1		·	
i	I		1 1



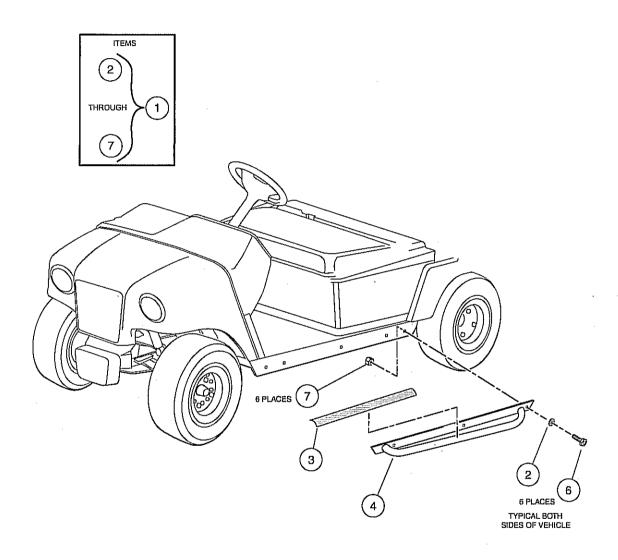
BRUSH GUARD - HUV4210-EXP

ITEM	PART NO.	DESCRIPTION	QTY
1 2 3 4	603 00 08-70 603 00 08-76 603 00 13-08 603 00 36-47	1 2 3 4 Screw, M8 X 1.25 X 30 Tri, Blk Bolt, Flange Head, M8-1.25 X 40 Lock Nut, Flg M8 X 1.25 Nylon Guard, Brush	2



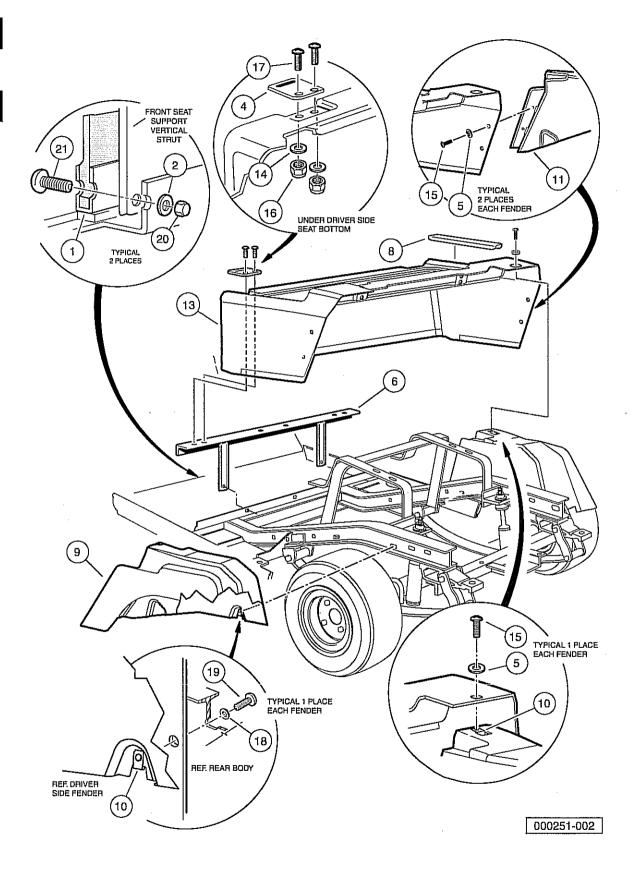
GLOVE BOX – HUV4210-EXP

ITEM	PART NO.	DESCRIPTION	QTY
1 2 3	603 00 01-08 603 00 32-78 603 00 32-96	1 2 3 4 Bumper, Rubber Glove Box Rivet	1
		· .	



NERF BAR - HUV4210-EXP

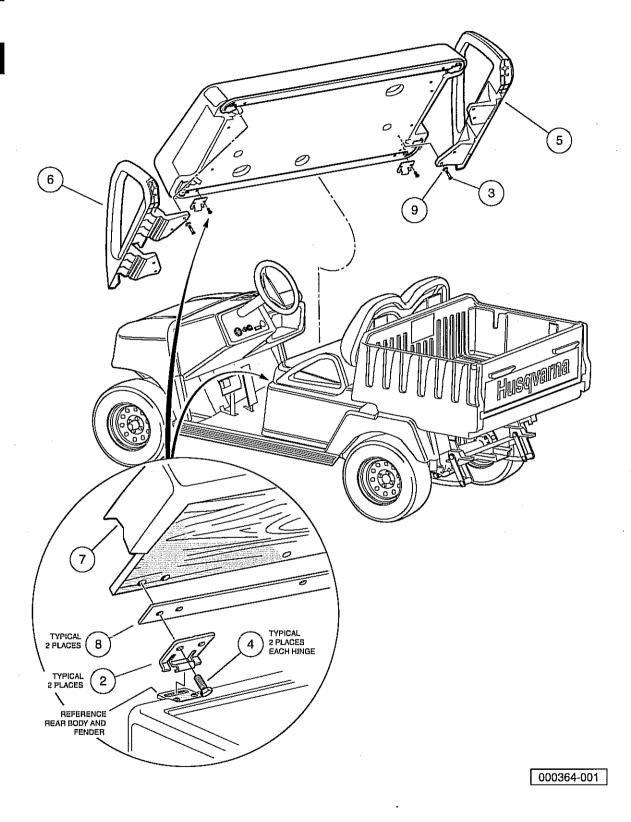
EM	PART NO.	DESCRIPTION
		1 2 3 4
1	603 00 23-31	Kit, Nerf Bar (Orange) (includes items 2 through 7)
2	603 00 01-32	Washer, 3/8 Flat
3	603 00 22-77	Tape, Non-skid
	603 00 23-29	Asm, Nerf Bar, Driver (orange)
5	603 00 23-30	Asm, Nerf Bar, Passenger (orange)
3	603 00 00-53	Screw, 3/8-16 X 1.00 Hex-Head Cap
7	603 00 00-95	Locknut, 3/8-16 Hex
		·
		·
	1	
		·
	1	
	1	
	1	1



Page 1-16

REAR BODY AND FENDER – ELECTRIC VEHICLE

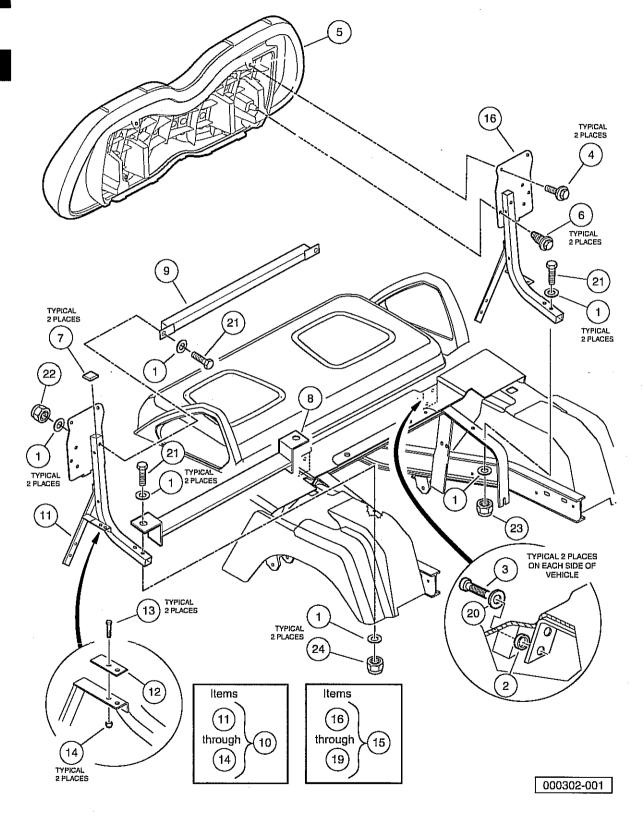
	PART NO.	DESCRIPTION	QTY
		1 2 3 4	
1	603 00 36-29	Body Kick Plate	1
2	603 00 02-22	Washer, 1/4" Type B Flat	2
3	N/A	Body Asm, Elect, Org (includes items 4 through 17)	1
4	603 00 01-39	Body, Hinge Plate	2
5	603 00 02-22	Washer, 1/4" Type B Flat	6
6	603 00 02-22		_
_	,	Body Support Front	1
7	603 00 31-95	Cable Retainer	1
8	603 00 32-52	Wear Pad	2
9	603 00 32-75	Fender, Driver Side (includes item 10)	1
10	603 00 31-54	U-Nut, 1/4-20	4
11	603 00 22-92	Fender, Passenger Side (includes item 12)	1
12	603 00 31-54	U-Nut, 1/4-20	4
13	603 00 29-49	Body, Rear, Elect, Cut, Org	1
14	603 00 00-54	Washer, 1/4 Type A Narrow Flat	4
15	603 00 00-83	Screw, 1/4-20 X 0.75 Hex-Head Cap	6
16	603 00 00-89	Locknut, 1/4-20 Nylon Insert	4
17	603 00 00-91	Screw, 1/4-20 X 1.0 Truss-Head Machine	4
18	603 00 00-54	Washer, 1/4 Type A Narrow Flat	2
19	603 00 00-83	Screw, 1/4-20 X 0.75 Hex-Head Cap	2
20	603 00 00-89	Locknut, 1/4-20 Nylon Insert	2
21	603 00 00-91	Screw, 1/4-20 X 1.0 Truss-Head Machine	2
		<u> </u>	
	1	1	



Page 1-18

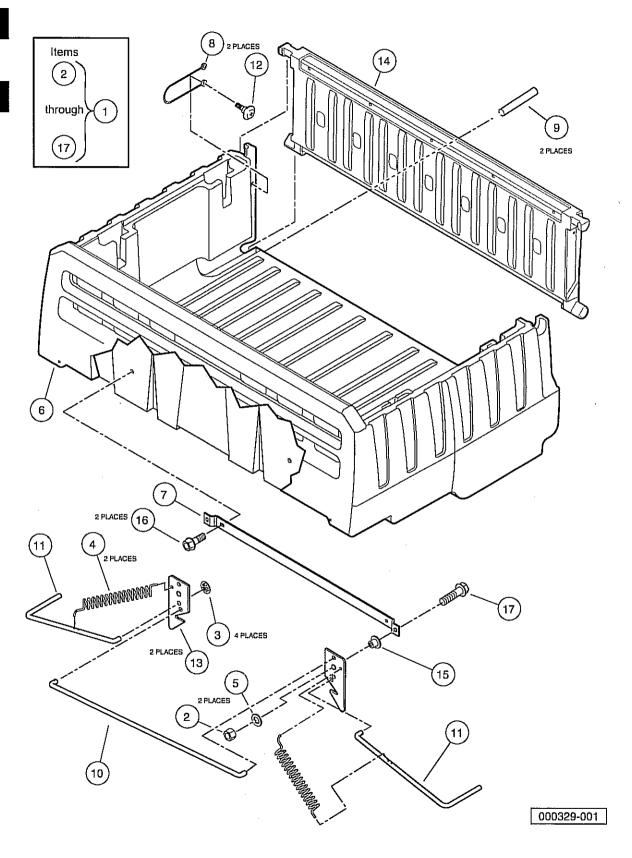
SEAT BOTTOM AND ARMREST

ITEM	PART NO.	DESCRIPTION	QTY
1 2 3 4 5 6 7 8 9	603 00 36-37 603 00 01-25 603 00 31-53 603 00 32-40 603 00 32-47 603 00 32-48 603 00 22-59 603 00 32-50 603 00 00-54	1 2 3 4 Seat Bottom Assembly, Gray (includes items 2 through 9) Hinge Plate Screw, 1/4-20 X 1.50 Hex-Head Cap Screw, 1/4-20 X 0.75 Hex-Head Cap Armrest, Passenger (right) Armrest, Driver (left) Vinyl Cover, Seat Bottom, Gray Gasket, Seat Washer, 1/4 Type A Narrow Flat	1 2 8 4 1 1 1 2 8



SEAT BACK

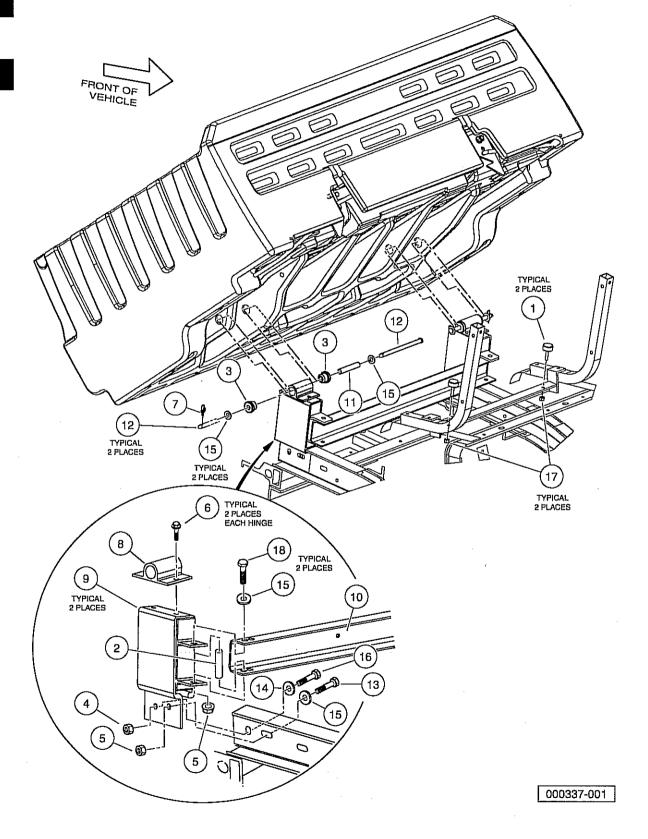
ITEM	PART NO.	DESCRIPTION	QTY
		1 2 3 4	
1	603 00 30-48	Washer, 1/4 Flat	12
2	603 00 04-34	Body Spacer	4
3	603 00 32-21	Screw, 5/16-18 X 1.25 Thrd Frm	4
4	603 00 32-54	Screw - M6 X 1.0 X 30 Sems	2
5	603 00 36-43	Backrest Assembly, Gray	1
6	603 00 32-68	Screw, M6 Hex	2
7	603 00 32-69	Plug, Square - 25.4 mm	2
8	603 00 23-02	Weldment, Bed Support	1
9	603 00 23-16	Seat Support, Cross Brace	1
10	603 00 23-04	Seat Support W/striker, Drv (includes items 11 through 14)	1
11	603 00 36-45	Seat Support, Driver-Side	1
12	603 00 23-66	Striker Plate	1
13	603 00 00-83	Screw, 1/4-20 X 0.75 Hex-Head Cap	2
14	603 00 00-89	Locknut, 1/4-20 Nylon Insert	2
15	603 00 23-05	Support, Seat, Right (passenger) (includes items 16 through 19)	1
16	603 00 36-46	Seat Support, Passenger-Side	1
17	603 00 23-66	Striker Plate	1
18	603 00 00-83	Screw, 1/4-20 X 0.75 Hex-Head Cap	2
19	603 00 00-89	Locknut, 1/4-20 Nylon Insert	2
20	603 00 00-65	Washer, 5/16 Type A Flat	4
21	603 00 00-74	Screw, 1/4-20 X 2.00 Hex-Head Cap	6
22	603 00 00-78	Locknut, 5/16-18 Nylon Insert	2
23	603 00 00-89	Locknut, 1/4-20 Nylon Insert	6
24	603 00 23-52	Screw, 5/16-18 X 1.75 Hex-Head Cap	2
		'	
		·	
		·	



CARGO BED

ITEM	PART NO.	DESCRIPTION	QTY
		1 2 3 4	
1	603 00 36-44	Assembly, Bed (includes items 2 through 17)	1
2	603 00 01-01	Locknut, 3/8-16 Dimpled	ı
3	603 00 30-66	Pushnut, 3/8	
4	603 00 02-54	Extension, Spring Latch	2
5	603 00 21-60	Washer, 3/8 Flat Type A	2
6	603 00 22-94	Bed, Cargo	1
7	603 00 22-95	Support, Latch Link	1
8	603 00 22-96	Cable	2
9	603 00 22-97	Pin	2
10	603 00 22-98	Rod, Long Link	1
11	603 00 22-99	Rod, Bed Lift, Short Bent	2
12	603 00 23-00	Bolt	2
13	603 00 23-01	Catch, Tilt Bed	2
14	603 00 23-19	Tailgate	1
15	603 00 23-35	Bearing, Bronze, 1/2x9/32	2
16	603 00 00-52	Screw, 1/4-20 X 1.0 Hex-Head Cap	2
17	603 00 00-53	Screw, 3/8-16 X 1.00 Hex-Head Cap	1
	•		
1			
	<u> </u>		

1



BED HINGE

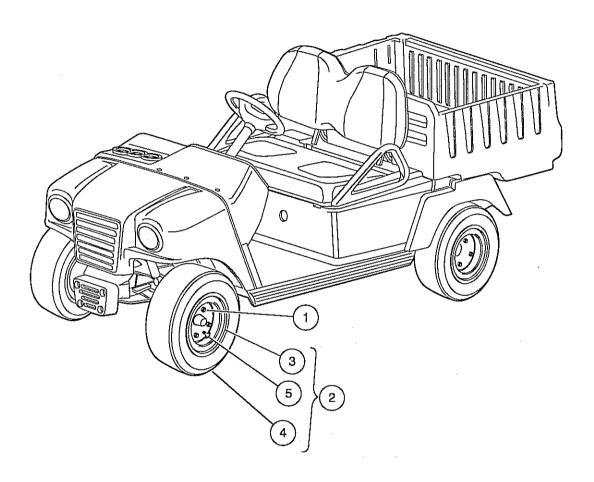
ITEM	PART NO.	DESCRIPTION	QTY
		1 2 3 4	
1	603 00 01-13	Bumper, Rubber	2
2	603 00 01-36	Bushing, Steel	2
3	603 00 02-63	Bushing, Urethane	4
4	603 00 05-21	Locknut, 1/4-20 Hex Whiz	2
5	603 00 07-80	Locknut, 3/8-16 Flanged Dimple	4
6	603 00 08-69	Screw, M8X1.25X30, Hex	4
7	603 00 32-53	Rue Ring - 1/2"	2
8	603 00 32-81	Hinge, Roto Bed	2
9	603 00 32-87	Support, Hinge	. 2
10	603 00 23-21	Stiffener, Bed Support	1
11	603 00 32-88	Bushing, Steel	2
12	603 00 32-92	Pin, Clevis, 3/8	2
13	603 00 00-53	Screw, 3/8-16 X 1.00 Hex-Head Cap	2
14	603 00 00-54	Washer, 1/4 Type A Narrow Flat	2
15	603 00 00-55	Washer, 3/8 Type A Flat	
16	603 00 00-83	Screw, 1/4-20 X 0.75 Hex-Head Cap	
17	603 00 00-89	Locknut, 1/4-20 Nylon Insert	2
18	603 00 00-96	Screw, 3/8-16 X 3.375 Hex Cap	l I
'	000 00 00 00	Salari de le Aciel de l'international de l'internat	_
		·	
		•	
		·	
	}		
		g g	
L			1

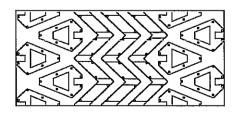
E

·

WHEELS AND TIRES

 \equiv

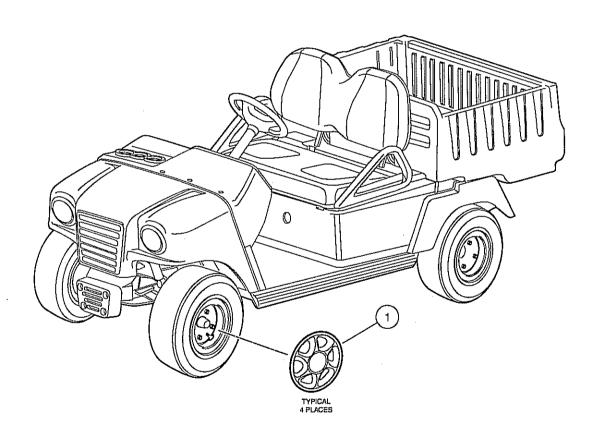




ALL TRAIL II TREAD Carlisle®

WHEELS AND TIRES

ITEM	PART NO.	DESCRIPTION	QTY
1 2 3 4	603 00 00-24 603 00 32-86 603 00 23-14 603 00 23-15	1 2 3 4 Nut, 1/2-20 Lug Tire Assembly, All Trail II (includes items 3 through 5) Wheel Rim, Gray Tire, Unmounted, All Trail II	16 4 1
5	603 00 00-33	Valve Stem	1



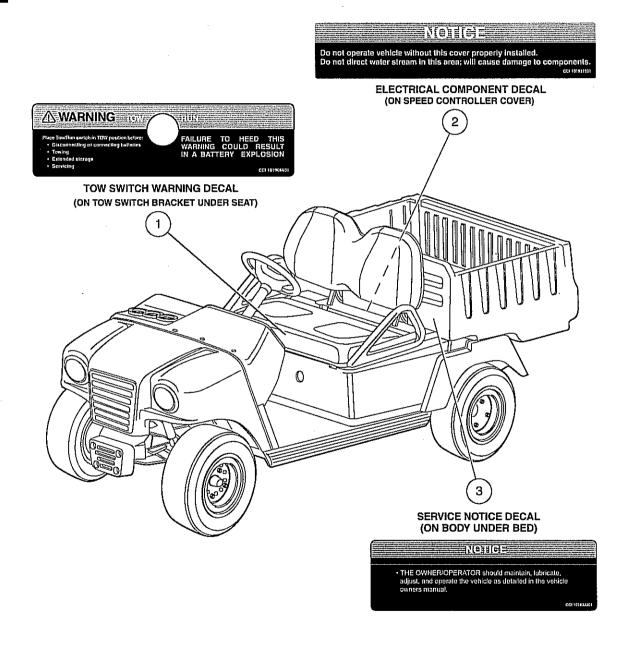
HUBCAP - HUV4210-EXP

	T	·	
ITEM	PART NO.	DESCRIPTION	QTY
1	603 00 23-39	1 2 3 4 Wheel Cover, Chrome Elite	4
			5

•

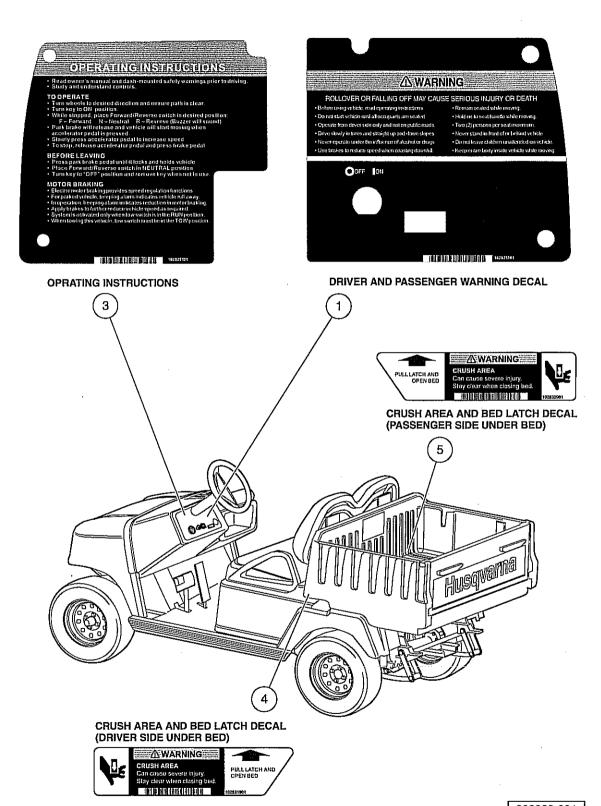
DECALS

Ε



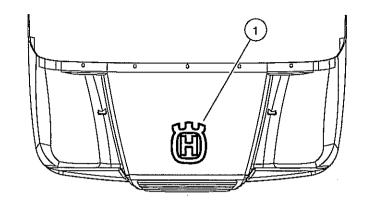
SAFETY DECALS, ELECTRIC VEHICLES

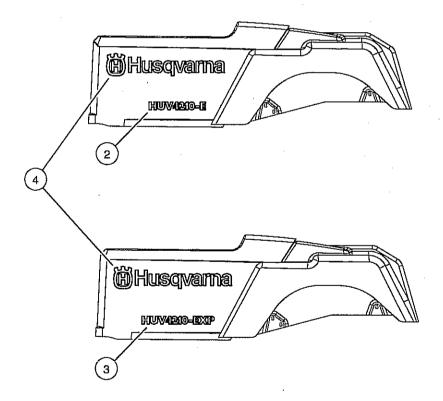
ITEM	PART NO.	DESCRIPTION	QTY
1 2 3	531 30 71-19 531 30 71-20 603 00 33-24	1 2 3 4 Decal, Tow/Run Switch Warning Decal, Component Cover Decal, Maintenance	1 1 1



SAFETY DECALS, ELECTRIC VEHICLES, CONTINUED

	JAI ETT BEGALO, EELCTRIC VEHICLES, CONTINC				
ITEM	PART NO.	DESCRIPTION	QTY		
1 2 3 4 5	531 30 71-37 603 00 30-28 531 30 71-38 603 00 20-19 603 00 20-20	1 2 3 4 Decal, Warning, Instrument Panel	1 1 1		
		<u>.</u> .			





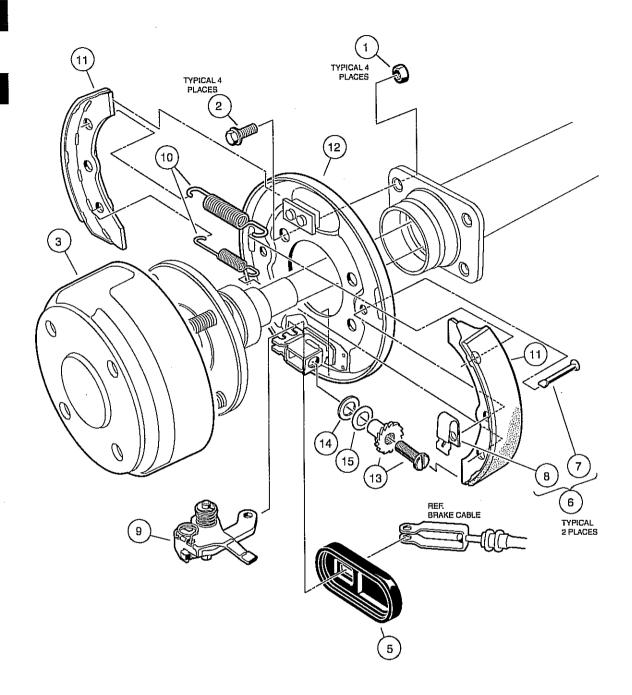
LOGO DECALS, ELECTRIC VEHICLES

ITEM	PART NO.	DESCRIPTION	QTY
1 2 3 4	603 00 32-99 603 00 30-29 603 00 30-30 603 00 23-69	1 2 3 4 Decal, Husqvarna, Cowl	1 2 2 2

.

BRAKE SYSTEMS

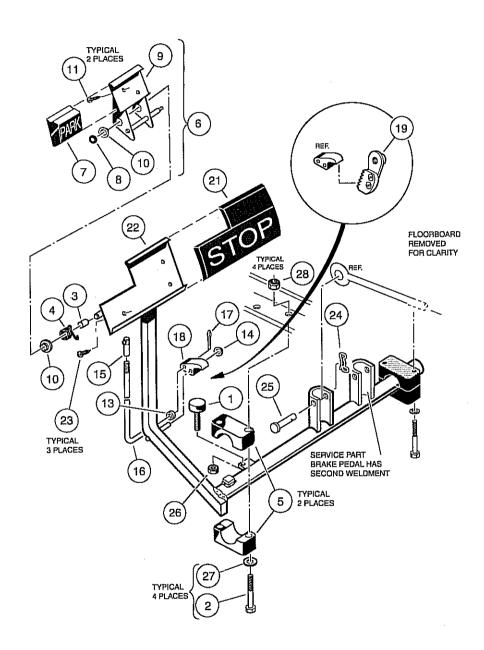
E



BRAKE ASSEMBLY, SELF-ADJUSTING

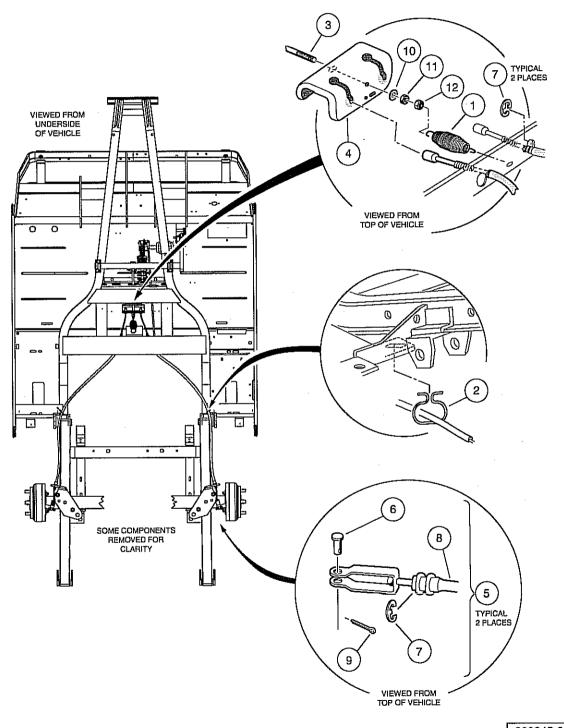
ITEM	PART NO.	DESCRIPTION	QTY
		1 2 3 4	
1	603 00 01-93	Nut, 5/16-24 Hex Head Cone	8
2	603 00 30-69	Bolt, Brake Cluster Mounting	8
3.	603 00 31-75	Drum without Center Hole, Brake	2
4	603 00 31-86	Cluster Assembly, Right (Passenger) Brake (includes items 5 through 12)	1
5	603 00 30-38	Dust Cover	1
6	603 00 30-44	Kit, Shoe Retainer (includes items 7 and 8)	;
7	N/A	Pin	2
8	N/A	Shoe Clamp Spring	2
9	603 00 31-79	Lever Assembly, Self-Adjusting Brake, Right (Passenger)	1
10	603 00 31-81	Package, Brake Spring, Self-Adjusting	'
11	603 00 31-85	Package, Brake Shoe, Self-Adjusting	;
12	603 00 31-90	Plate Assembly, Right Brake Backing (includes items 13 through 15)	
13	603 00 31-82	Adj Mechanism, S.A. Brakes, Right (Passenger)	1
14	603 00 31-88	Plate, Washer, Brake, Self-Adjusting	1
15	603 00 31-89	Washer, Brake, Self-Adjusting	
16	603 00 31-87	Cluster Assembly, Left Brake (includes items 17 through 24)	1
17	603 00 30-38	Dust Cover	1
18	603 00 30-44	Kit, Shoe Retainer (includes items 19 and 20)	1
19	N/A	Pin	2
20	N/A	Shoe Clamp Spring	2
21	603 00 31-80	Lever Assembly, Self-Adjusting Brake, Left	
22	603 00 31-81	Package, Brake Spring, Self-Adjusting	1
23	603 00 31-85	Package, Brake Shoe, Self-Adjusting	
24	603 00 31-91	Plate Assembly, Left Brake Backing (includes items 25 through 27)	1
25	603 00 31-83	Adjusting Mechanism, Self-Adjusting Brake, Left	1
26	603 00 31-88	Plate, Washer, Brake, Self-Adjusting	1
27	603 00 31-89	Washer, Brake, Self-Adjusting	1
		Note: Driver-side brake cluster not shown. Components have a similar appearance to passenger-side brake cluster components.	

E



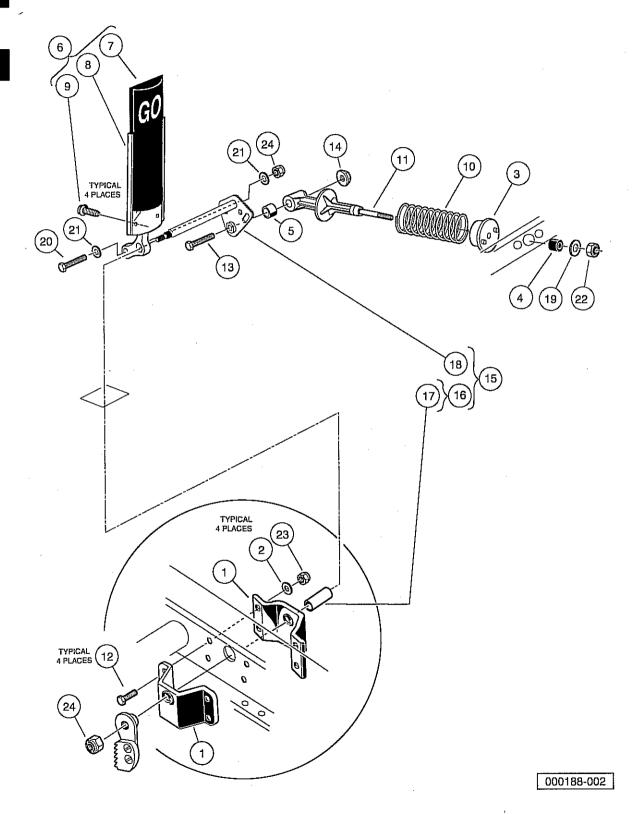
BRAKE PEDAL ASSEMBLY – VEHICLES WITH TWO-WHEEL BRAKES

ITEM	PART NO.	DESCRIPTION	QTY
		1 2 3 4	
1	603 00 01-13	Bumper, Rubber	1
2	603 00 01-15	Screw, 5/16-18 X 2.50 Hex Cap	4
3	603 00 30-40	Hill Brake Spacer	1
4	603 00 30-42	Spring, Hill Brake Torsion	1
5	603 00 01-21	Package, Brake Mounting Block	
6	603 00 30-43	Kit, Hill Brake Pedal (includes items 7 through 11)	
7	603 00 30-65	Pad, Hill Brake	1
8	603 00 30-66	Pushnut, 3/8	;
9	N/A	Hill Brake Weld Assembly	1
10	603 00 33-02	Bushing, Nylon	2
11	603 00 00-81	Screw, #10-16 Type AB, Sheet Metal	2
12	603 00 30-46	Kit, Hill Brake Latch (includes items 13 through 19)	1
13	603 00 30-37	Sleeve, Hill Brake Rod	1
14	603 00 30-39	Pushnut, 3/8	;
15	603 00 30-41	Ball Joint, 1/4-28	1
16	N/A	Rod, Hill Brake	1
17	603 00 31-55	Pin, Cotter, 7/64 x 1/2 Stainless-Steel	1
18	N/A	Pawl, Hill Brake	1
19	N/A	Ratchet Assembly	1
20	603 00 32-00	Brake Pedal Kit (includes items 21 through 23)	1
21	603 00 30-64	Pad, Brake Pedal	1
22	N/A	Brake Pedal Weld Asm	1
23	603 00 00-81	Screw, #10-16 Type AB, Sheet Metal	3
24	603 00 08-82	Pin, Bow Tie Locking	1
25	603 00 26-01	Pin, 3/8 X 1-5/16 Clevis	1
26	603 00 00-62	Nut, 1/4-20 Hex	1
27	603 00 00-65	Washer, 5/16 Type A Flat	4
28	603 00 00-78	Locknut, 5/16-18 Nylon Insert	4
ļ			-
		·	
		,	
	•		
- 1			
1			
ļ			
-			
ŀ			



BRAKE CABLE, EQUALIZER, AND EQUALIZER ROD – VEHICLES WITH TWO-WHEEL BRAKES

ITEM	PART NO.	DESCRIPTION	
1 2 3 4 5 6 7 8 9 10 11	603 00 01-75 603 00 05-77 603 00 32-37 603 00 32-49 603 00 32-51 603 00 01-12 603 00 01-30 N/A 603 00 00-63 603 00 00-65 603 00 00-78	1 2 3 4 Spring, Brake Return Hanger, Brake Cable Rod, Equalizer Equalizer Bracket Brake Cable Kit (includes items 6 through 9) Pin, Clevis, 5/16 X 3/4 E-Clip, 1/2 Cable, Brake Pin, 3/32 X 1.00 Sq Cut Cotter Washer, 5/16 Type A Flat Nut, 5/16-18 Hex Locknut, 5/16-18 Nylon Insert	
	·		
	·		
	:		



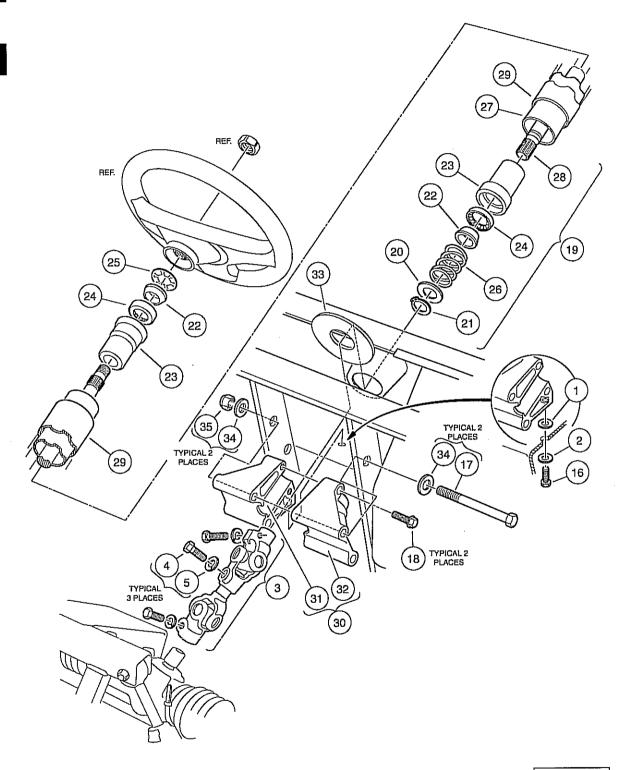
2005-2006 HUV4210-E and HUV4210-EXP Electric Vehicle Illustrated Parts List

ACCELERATOR PEDAL ASSEMBLY – ELECTRIC VEHICLES WITH MCOR

ITEM PART NO. DESCRIPTION QTY 1 2 3 4 1 603 00 01-26 Accelerator Bracket and Bearing Assembly 2 2 603 00 01-94 Washer, 1/4 Flat 4 3 Cup, Spring 603 00 03-92 1 4 603 00 03-93 Bumper, Spring Return 1 5 603 00 03-95 Bearing, Pivot Support 1 6 603 00 04-32 Sub Asm, Accelerator Pedal (includes items 7 through 9) 1 7 Pad. Accelerator Pedal 603 00 01-92 1 8 N/A Accelerator Pedal Weldment 9 Screw, #10-16 Type AB, Sheet Metal 603 00 00-81 4 10 603 00 04-90 Spring, Accelerator Return 1 11 603 00 04-99 Retainer, Spring 1 12 603 00 05-28 Screw, 1/4-20 X 1.125 Hex Cap 13 603 00 31-99 Screw, 1/4-20 X 1.500 Flange 1 14 603 00 06-17 Locknut, 1/4-28 Hex Flange Nylon 15 603 00 06-97 Kit, Accelerator Pivot Rod Assembly (includes items 16 through 18) 603 00 22-38 16 Spacer Assembly (includes item 17) 17 Spacer, Accelerator N/A 1 Pivot Rod Weldment 18 N/A 1 19 603 00 00-65 Washer, 5/16 Type A Flat 1 20 603 00 00-68 Screw, 3/8-16 X 1.50 Hex-Head Cap 21 603 00 00-55 Washer, 3/8 Type A Flat 2 22 603 00 00-78 Locknut, 5/16-18 Nylon Insert 1 23 603 00 00-89 Locknut, 1/4-20 Nylon Insert 4 Locknut, 3/8-16 Hex 24 603 00 00-95

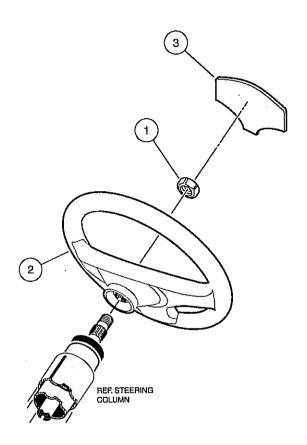
4

E



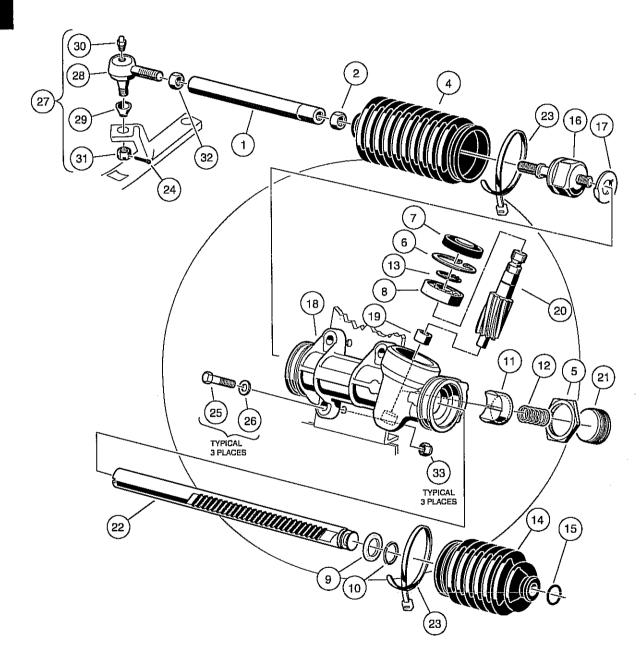
STEERING COLUMN

ITEM	PART NO.	DESCRIPTION	QTY
		1 2 3 4	
1	603 00 30-45	Washer, 5/16 Type B Flat	1
2	603 00 01-27	Washer, 5/16 Flat	1
3	603 00 30-63	Intermediate Steering Shaft (includes items 4 and 5)	1
4	603 00 03-86	Bolt, Hex-Head, 8mm X 1.25 - 30	3
5	603 00 00-72	Lockwasher, 5/16 Split	3
6	603 00 30-73	Steering Column Rebuild Kit (includes items 7 through 15)	
7	603 00 30-53	Dust Cover	
8	603 00 01-48	Ring, 0.579 Internal Retaining	1
9	603 00 02-12	Wedge, Molded	
10	603 00 02-13 .	Seat, Plastic Bearing	2
11	603 00 30-71	Seal, Bearing	1
12	603 00 30-72	Spacer, Shaft	1
13	603 00 02-16	Bearing, Ball	2
14	603 00 02-17	Ring, Retaining	1
15	603 00 02-18	Spring, Steering Shaft	1
16	603 00 02-20	Screw, 5/16-18 X 0.75 Thread-Forming	1
17	603 00 02-81	Screw, 3/8-16 X 7.00 Hex Cap	2
18	603 00 30-86	Screw, 5/16-18 Thrd Forming	2
19	603 00 31-61	Steering Shaft Assembly (includes items 20 through 28)	1
20	603 00 01-47	Washer, 0.675 ID X 1.19 OD	1
21	603 00 01-48	Ring, 0.579 Internal Retaining	1
22	603 00 02-12	Wedge, Molded	2
23	603 00 02-13	Seat, Plastic Bearing	2
24	603 00 02-16	Bearing, Ball	2
25	603 00 02-17	Ring, Retaining	1
26	603 00 02-18	Spring, Steering Shaft	1
27	603 00 31-62	Column, Aluminum Steering	1
28	603 00 03-90	Shaft Steering Column	1
29	603 00 31-63	Tube Cover, Steering Column	1
30	603 00 32-46	Kit, Steering Column Mounting Bracket (includes items 31 and 32)	1
31	N/A	Bracket, RH Steering Column Mount	1
32	N/A	Bracket, LH Steering column mount	1
33	603 00 08-68	Boot, Steering Column Round	1
34	603 00 00-55	Washer, 3/8 Type A Flat	4
35	603 00 00-95	Locknut, 3/8-16 Hex	2
		Note: Item 6 is not illustrated.	



STEERING WHEEL

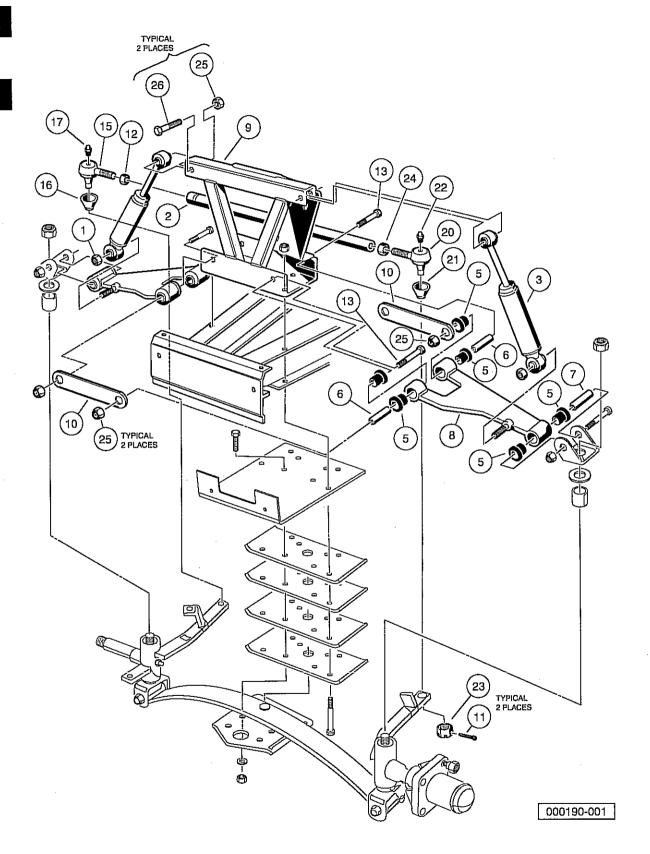
ITEM	PART NO.	DESCRIPTION	QTY
1 2 3	603 00 03-89 603 00 32-77 603 00 32-91	1 2 3 4 Nut, 5/8-18 Nylon Insert Jam	1 1
		·	
		·	
	,		



STEERING GEAR ASSEMBLY

ITEM	PART NO.	DESCRIPTION	QTY
		1 2 3 4	
1	603 00 30-54	Link, Rack and Pinion Drag	1
2	603 00 01-67	Nut, 12mm Hex	1
3	603 00 32-01	Steering Gear Assembly (without yoke) (includes items 4 through 23)	1
4	603 00 01-66	Bellows, Long	1
5	603 00 01-68	Rack Screw Locknut	1
6	603 00 01-69	Snap Ring	1
7	603 00 01-70	Seal, Steering Pinion Dust	1
8	603 00 05-49	Bearing, Ball	1
9	603 00 32-02	Stop Washer	1
10	603 00 32-03	Stop Ring, C-Type	1
11	603 00 05-50	Support Yoke	1
12	603 00 05-51	Rack Guide Pressure Spring	1
13	603 00 05-52	Ring, Stop, C-Type	1
14	603 00 32-04	Bellows, Short	1
15	603 00 32-05	Dust Seal Retaining Ring	1
16	603 00 05-53	Inner Ball Joint Asm	1
17	603 00 32-06	Washer, Tab	1
18	N/A	Box, Steering Gear	1
19	N/A	Bearing, Lower Pinion	1
20	N/A	Pinion, Steering	1
21	N/A	Screw, Rack Guide	1
22	N/A	Rack, Steering	1
23	603 00 29-63	Tie Wrap, 8" Nylon	2
24	603 00 00-63	Pin, 3/32 X 1.00 Sq Cut Cotter	1
25	603 00 00-68	Screw, 3/8-16 X 1.50 Hex-Head Cap	3
26	603 00 00-55	Washer, 3/8 Type A Flat	3
27	603 00 20-40	Ball Joint, Left (includes items 28 through 31)	1
28	N/A	Socket, LH Vertical	1
29	603 00 30-47	Seal, Vertical Socket Dust	1
30	603 00 02-64	Fitting, 1/4-28 Thread-Forming Grease	1
31	603 00 33-09	Nut, 3/8-24 UNF Hex	1
32	603 00 33-08	Nut, 1/2-20 Hex, Left-Hand Thread	1
33	603 00 00-95	Locknut, 3/8-16 Hex	3
•			
		,	

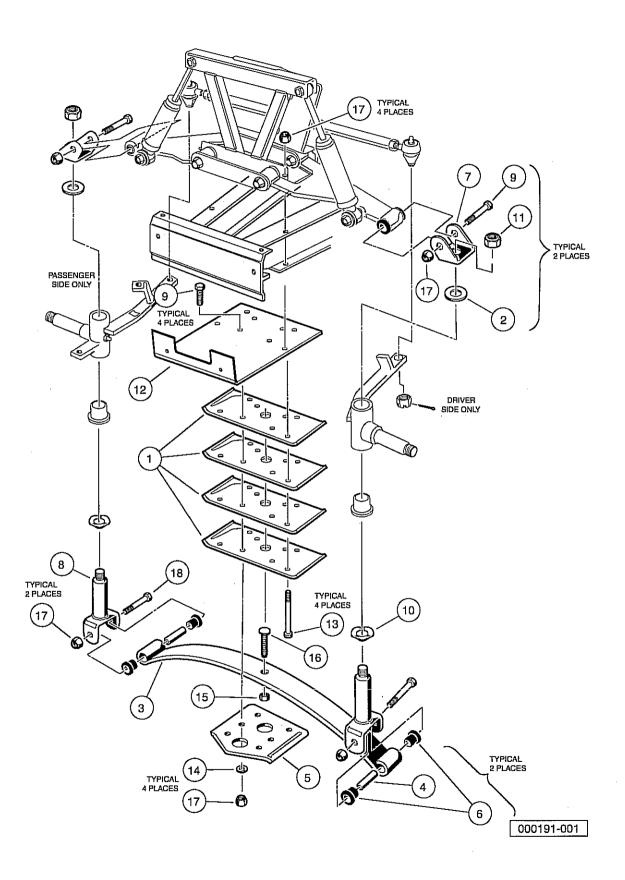
E



FRONT SUSPENSION, UPPER – VEHICLES WITH TWO-WHEEL BRAKES

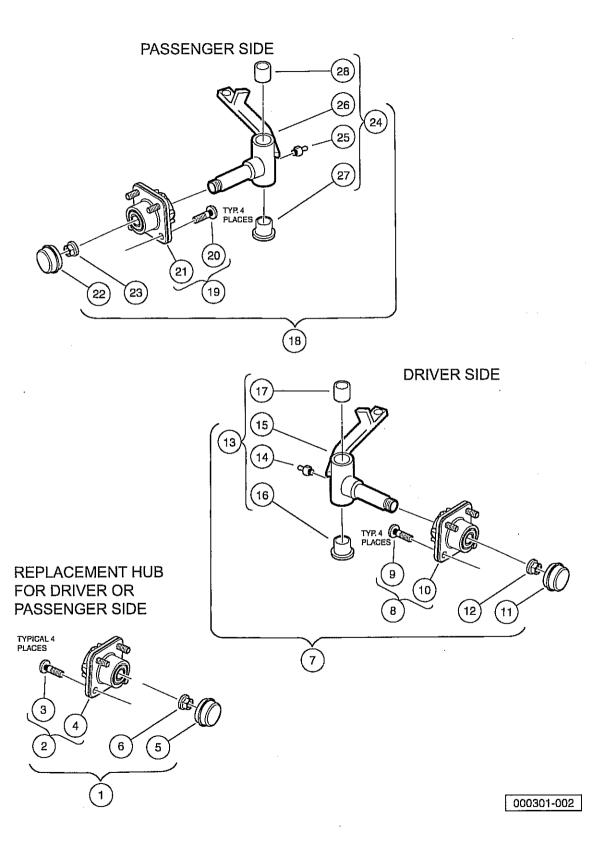
		TAILER DIVI	<u> </u>
ITEM	PART NO.	DESCRIPTION	QTY
		1 2 3 4	
1	603 00 01-01	Locknut, 3/8-16 Dimpled	2
2	603 00 30-36	Tie Rod	1
3	603 00 30-74	Shock Absorber	2
4	603 00 36-32	Sub-Assembly, Delta A-Plate (includes items 5 through 8)	2
5	603 00 02-90	Bushing, Urethane	6
6	603 00 30-87	Sleeve, Delta Inner	2
7	603 00 30-88	Sleeve, Delta Outer	1
8	N/A	Detla A-Plate	1
9	603 00 30-91	Delta Shock and Gear Support Assembly	1
10	603 00 31-60	A-Plate Strap	2
11	603 00 00-63	Pin, 3/32 X 1.00 Sq Cut Cotter	2
12	603 00 33-03	Nut, 1/2-20 Hex	1
13	603 00 33-04	Screw, 3/8-16 X 2.25 Hx Hd Cap	4
14	603 00 20-39	Ball Joint, Right-Hand (includes items 15 through 18)	1
15	N/A	Socket, RH Vertical	1
16	603 00 30-47	Seal, Vertical Socket Dust	1
17	603 00 02-64	Fitting, 1/4-28 Thread-Forming Grease	1
18	603 00 33-09	Nut, 3/8-24 UNF Hex	1
19	603 00 20-40	Ball Joint, Left (includes items 20 through 23)	1
20	N/A	Socket, LH Vertical	1
21	603 00 30-47	Seal, Vertical Socket Dust	1
22	603 00 02-64	Fitting, 1/4-28 Thread-Forming Grease	1
23	603 00 33-09	Nut, 3/8-24 UNF Hex	1
24	603 00 33-08	Nut, 1/2-20 Hex, Left-Hand Thread	1
25	603 00 00-95	Locknut, 3/8-16 Hex	10
26	603 00 33-11	Bolt, 3/8-16 X 1.75 Hex	2

E



FRONT SUSPENSION, LOWER – VEHICLES WITH TWO-WHEEL BRAKES

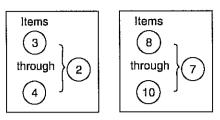
ITEM	PART NO.	DESCRIPTION	QTY
1 2 3 4 5 6 7 8 9 10 11 12 13 14 15 16 17 18	603 00 30-34 603 00 01-05 603 00 30-49 603 00 01-36 603 00 30-75 603 00 02-63 603 00 30-90 603 00 30-92 603 00 02-91 603 00 02-92 603 00 05-78 603 00 32-97 603 00 32-97 603 00 33-05 603 00 33-10 603 00 00-95 603 00 00-96	1 2 3 4 Plate, Spring Mount Bearing, Thrust Spring, Front Leaf Bushing, Steel Plate, Front Spring Retainer Bushing, Urethane Clevis, Delta Upper King Pin Assembly Screw, 3/8-16 X 2.75 Hx Hd Cap Washer, 1.125 Od Wave Locknut, 1/2-20 Nylon Insert Support, Brush Guard Screw, 3/8-16 X 5.50 Hx Hd Cap Washer, 3/8 Split Lock Nut, 3/8-16 Hex Screw, Eccentric Adjustment Locknut, 3/8-16 Hex Screw, 3/8-16 X 3.375 Hex Cap	4 2 1 2 1 4 2 6 2 2 1 4 4 1 1 8 2

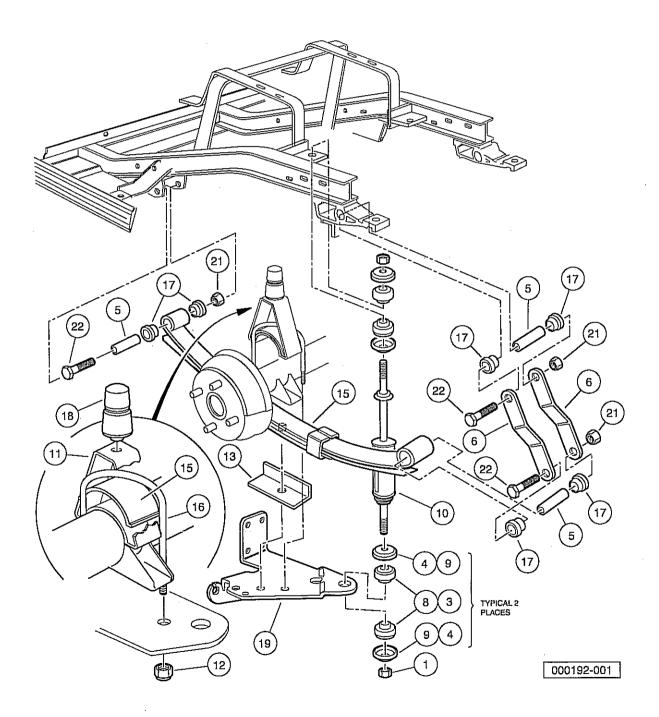


FRONT SUSPENSION - FRONT HUB ASSEMBLY

ITEM	PART NO.	DESCRIPTION	QTY
		1 2 3 4	
1	603 00 22-69	Replacement Kit, Front Hub (includes items 2 through 6)	2
2	N/A	Front Hub Assembly, Ball Bearing (includes items 3 and 4)	1
3	603 00 32-60	Lug Stud, 1/2-20 UNF, 4037 Stl	
4	N/A	Hub, Front	1
5	603 00 32-58	Cap, Front Hub	1
6	603 00 32-59	Hex Nut, Locking Flange, M14x2	1
7	N/A	Asm, Hub And Spindle, Lh Ext (includes items 8 through 13)	
8	N/A	Front Hub Assembly, Ball Bearing (includes items 9 and 10)	1
9	603 00 32-60	Lug Stud, 1/2-20 UNF, 4037 Stl	4
10	N/A	Hub, Front	1
11	603 00 32-58	Cap, Front Hub	1
12	603 00 32-59	Hex Nut, Locking Flange, M14x2	1
13	603 00 36-42	Asm, Spindle, LH, Ext (includes items 14 through 17)	1
14	603 00 02-64	Fitting, 1/4-28 Thread-Forming Grease	1
15	603 00 23-65	Subasm, Spindle, Lh, Ext	1
16	603 00 00-70	Bushing, Flanged Bronze	
17	603 00 00-88	Bushing, Bronze Spindle	
18	N/A	Asm, Hub And Spindle, Rh Ext (includes items 19 through 24)	i .
19	N/A	Front Hub Assembly, Ball Bearing (includes items 20 and 21)	1
20	603 00 32-60	Lug Stud, 1/2-20 UNF, 4037 Stl	4
21	N/A	Hub, Front	1
22	603 00 32-58	Cap, Front Hub	1
23 24	603 00 32-59	Hex Nut, Locking Flange, M14x2	1
24 25	603 00 36-40 603 00 02-64	Asm, Spindle, RH, Ext (includes items 25 through 28)	1
25 26	603 00 02-64	Fitting, 1/4-28 Thread-Forming Grease	1
27	603 00 00-70	Subasm, Spindle, Rh, Ext	1
28	603 00 00-70	Bushing, Flanged Bronze	1
20	003 00 00-00	Bushing, Dronze opinale	1
	,		
		,	

E





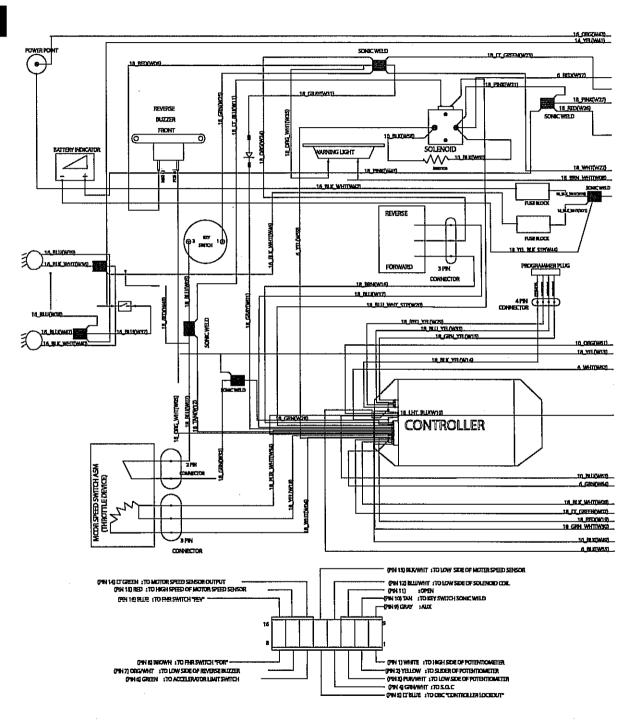
REAR SUSPENSION – VEHICLES WITH TWO-WHEEL BRAKES

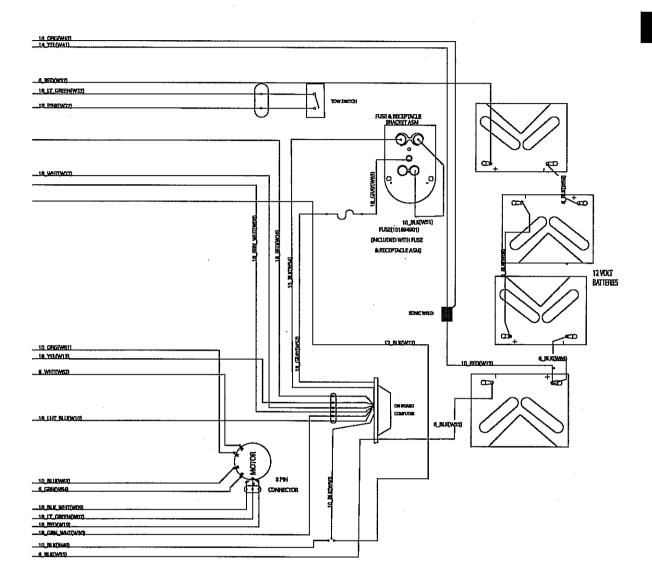
ITEM	PART NO.	DESCRIPTION	QTY
		1 2 3 4	
1	603 00 01-04	Nut, 3/8-24 Hex	4
2	603 00 30-22	Kit, Shock Absorber Cushion (includes items 3 and 4)	4
3	N/A	Cushion, Shock Absorber	2
4	N/A	Retainer, Shock Absorber Cushion	2
5	603 00 01-36	Bushing, Steel	6
6	603 00 30-52	Shackle, Rear Spring	4
7	603 00 30-56	Shock Absorber Kit (includes items 8 through 10)	1
8	N/A	Cushion, Shock Absorber	
9	N/A	Retainer, Shock Absorber Cushion	8
10	603 00 32-70	Shock Absorber Rear	8
11	603 00 30-76		2
12	603 00 02-33	Bumper Mount, Angled	2
13		Locknut, 7/16-14 Nylon Insert	4
	603 00 30-77	Spring Retainer	2
14	603 00 30-78	Rear Leaf Spring	2
15	603 00 30-79	Spacer, Overload Bumper	2
16	603 00 30-80	U-Bolt	2
17	603 00 02-63	Bushing, Urethane	12
18	603 00 31-59	Bumper, Jounce	2
19	603 00 36-33	Bracket, Left-Hand	1
20	603 00 36-34	Bracket, Right	1
21	603 00 00-95	Locknut, 3/8-16 Hex	6
22	603 00 00-96	Screw, 3/8-16 X 3.375 Hex Cap	6

ELECTRICAL SYSTEM

Ξ

ELECTRIC VEHICLE

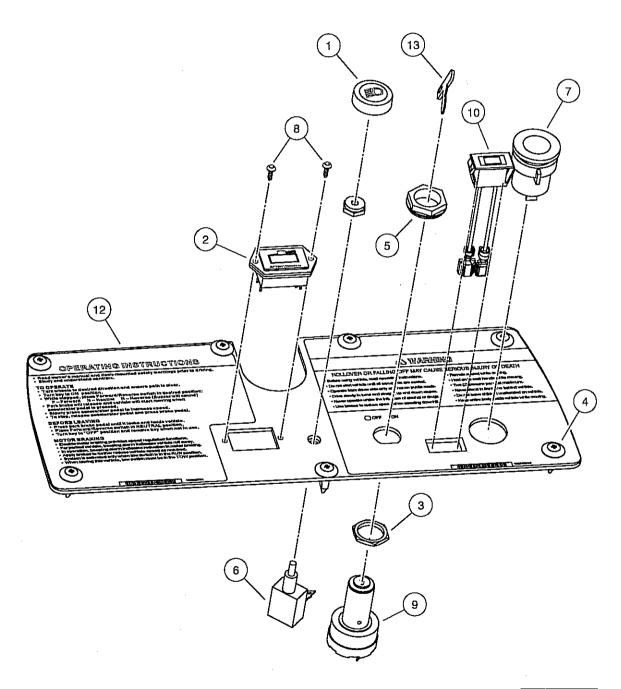




See previous two pages for diagram.

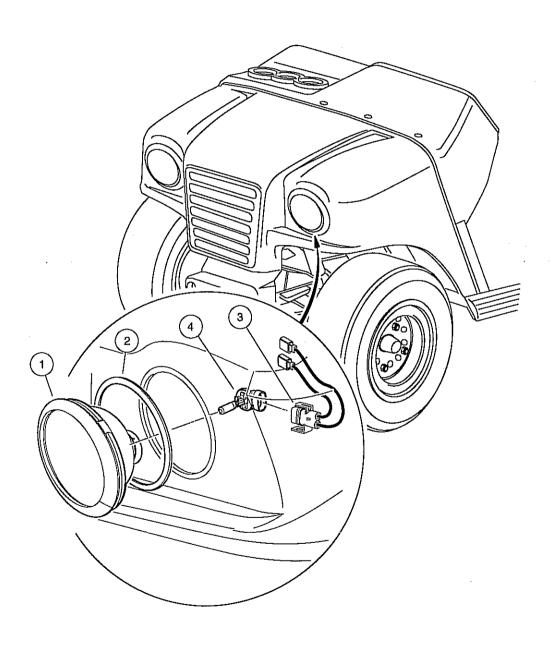
WIRING - ELECTRIC VEHICLE

	WINTING - LLLOTTING VLITTOL			
ITEM	PART NO.	DESCRIPTION	QTY	
1	603 00 30-05	1 2 3 4 Wire Harness, Electric Vehicle	1	
		į		
	·			
		,		
		•		



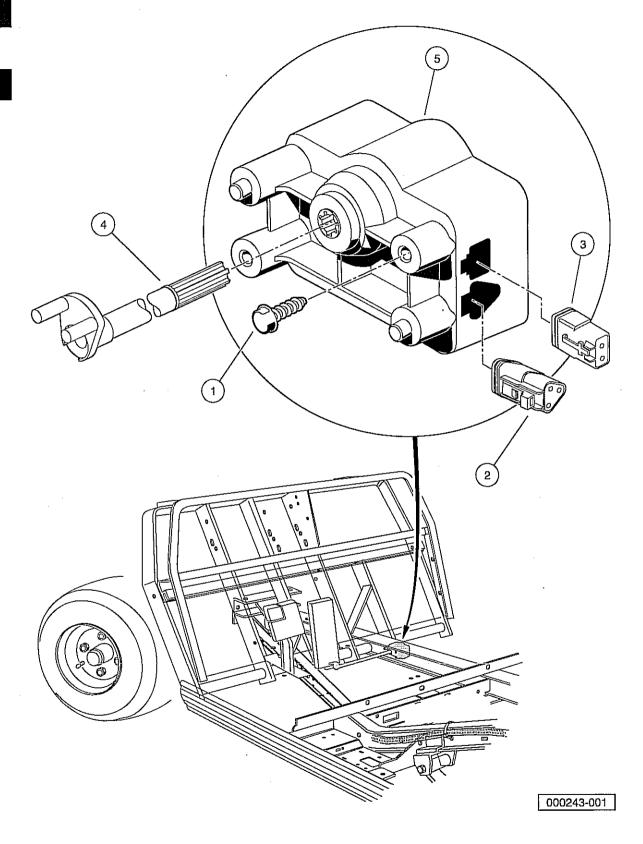
ELECTRICAL COMPONENTS, FRONT BODY – ELECTRIC VEHICLE

TEM	PART NO.	DESCRIPTION	QTY
		1 2 3 4	
1	603 00 01-91	Knob, Light Switch	1
2	603 00 36-64	Indicator, Battery Condition, 48-Volt	1
3	603 00 36-72	Nut, Key Switch	1
4	603 00 35-90	Screw, Tuflok Panel, 1/4	7
5	603 00 07-61	Nut, Key Switch	1
6	603 00 07-62	Switch, Light	1
7	603 00 08-01	Receptacle, Accessory *	1
8	603 00 37-55	Screw-k35 Torx Pan Head Pt	2
9	603 00 37-60	Key Switch, Electric	1
10	603 00 37-61	Light, Battery	1
11	603 00 30-31	Panel, Instrument	1
12	603 00 30-32	Panel, Instrument (With 12-Volt Accessory Outlet Cutout) *	1
13	603 00 30-33	Set, Key	1
		(item 8) to secure the battery condition indicator (item 2). Also note that items marked with an asterisk (*) are to be used only on vehicles equipped with a 12-volt accessory outlet.	
	•		
	1		
		·	
		·	
	İ		
		1	



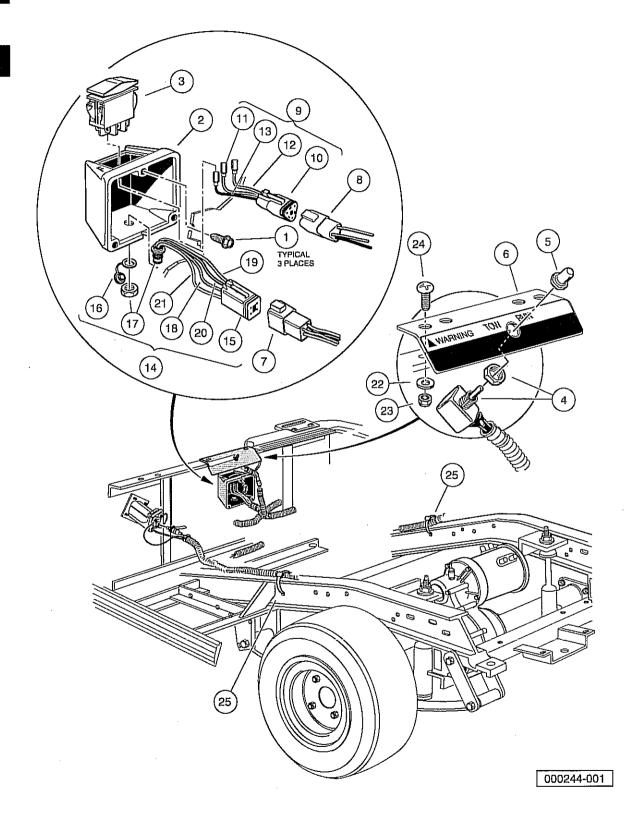
HEADLIGHTS

ITEM	PART NO.	DESCRIPTION	QTY	6
1 2 3 4	603 00 16-77 603 00 17-98 603 00 17-99 603 00 19-41	1 2 3 4 Assembly, Headlight	2 2 2 2	E
Lana to deline				·
,				



MOTOR CONTROLLER OUTPUT REGULATOR (MCOR)

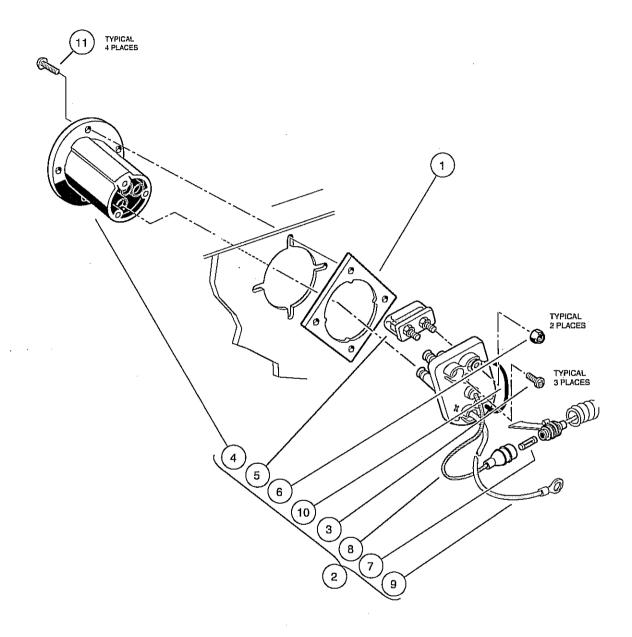
ITEM	PART NO.	DESCRIPTION	QTY
1 2 3 4 5	603 00 02-68 603 00 36-97 603 00 37-14 603 00 37-20 603 00 37-21	1 2 3 4 Screw, #12-16 X 0.625 Hi-Lo Kit, 3-Pin Wedge Lock Kit, 2-Pin Wedge Lock Bar, Drive, Cast MCOR	2 1 1 1



FORWARD/REVERSE SWITCH, TOW/RUN SWITCH

ITEM	PART NO.	DESCRIPTION	QTY
		1 2 3 4	
1 1	603 00 01-34	Screw, 1/4 X 0.625 Hex-Head	3
2	603 00 36-73	Case, FNR Switch	1 1
3	603 00 36-74	Switch, Rocker, Single-Pole	1 1
4	603 00 36-90	Switch Assembly, Tow/Run	1 1
5	603 00 36-91	Boot, Switch	1
6	603 00 37-01	Bracket, Tow/Run Switch Mounting	1
7	603 00 37-09	Kit, 4-Pin Receptacle and Wedge Lock	1
B	603 00 37-16	Kit, 3-Pin Wedge Lock	1
9	603 00 37-44	Wire Assembly, FNR Switch (includes items 10 through 13)	1 1
10	603 00 36-97	Kit, 3-Pin Wedge Lock	1 1
11	N/A	Wire Assembly, #18 Blue	1 1
12	N/A	Wire Assembly, #18 Orange	1 1
13	N/A	Wire Assembly, #18 Brown	1 1
14	603 00 37-45	Wire Assembly, IQDM Port (includes items 15 through 21)	1
15	603 00 37-10	Kit, 4-Pin Wedge Lock	1
16	603 00 37-33	Dust Cap	1
17	N/A	Connector Mount, Four-Pin	1
18	N/A	Wire Assembly, #18 Red/Yellow	1
19	N/A	Wire Assembly, #18 Black/Yellow	1
20	N/A	Wire Assembly, #18 Blue/Yellow	1 1
21	N/A	Wire Assembly, #18 Green/Yellow	1
22	603 00 00-54	Washer, 1/4 Type A Narrow Flat	
23	603 00 00-89	Locknut, 1/4-20 Nylon Insert	2
24	603 00 00-90	Screw, 1/4-20 X 0.75 Truss-Head Machine	2
25	603 00 29-63	Tie Wrap, 8" Nylon	1
		·	
	1		
1			
	1		

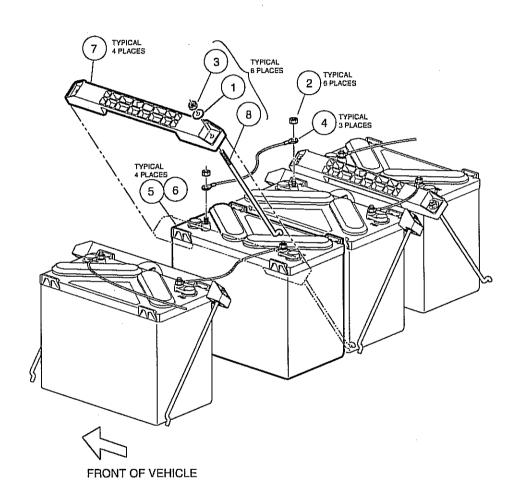
E



000369-001

BATTERY CHARGER RECEPTACLE

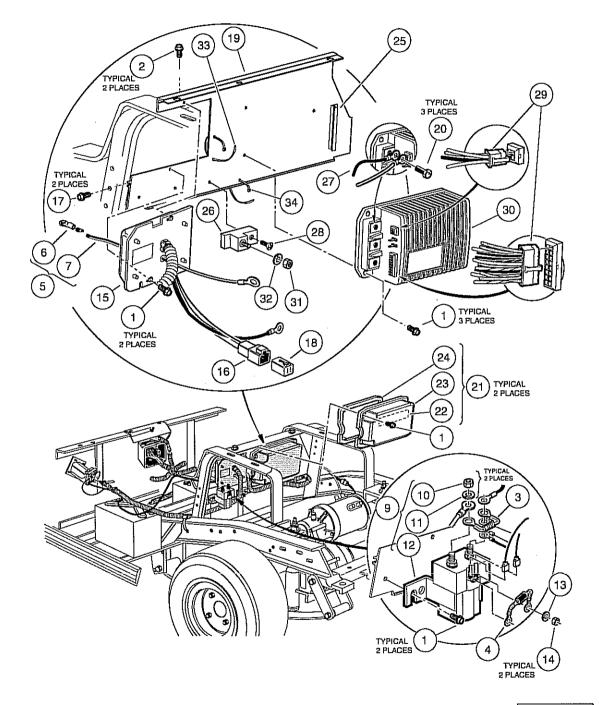
ITEM	PART NO.	DESCRIPTION	QTY
1 2 3 4 5 6 7 8 9 10	603 00 36-60 603 00 36-61 603 00 36-55 603 00 36-58 603 00 36-59 603 00 01-71 603 00 36-75 N/A N/A N/A 603 00 05-06	1 2 3 4 Plate, Receptacle Backing	1 3 1 1 2 1
	·		



000241-002

BATTERIES – ELECTRIC VEHICLE

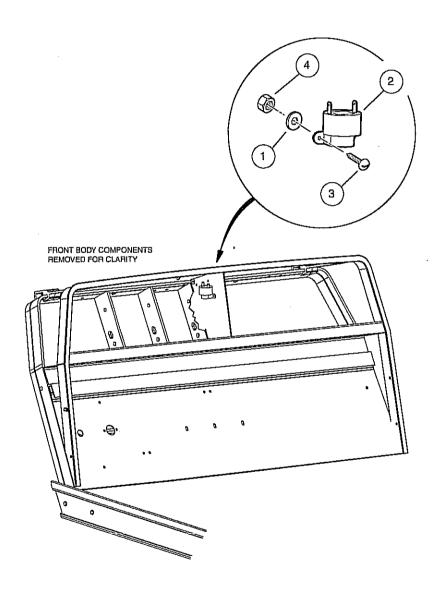
TEM	PART NO.	DESCRIPTION	QTY
		1 2 3 4	
1	603 00 01-27	Washer, 5/16 Flat	8
2	603 00 36-52	Nut, 5/16-18 Stainless-Steel Hex	8
3	603 00 36-54	Locknut, 5/16-18 Nylon Insert	
4	603 00 36-57	Wire Accombly #6 Pleak	8
-		Wire Assembly #6 Black	3
5	603 00 37-62	Battery, Ventmaster 12-Volt (Wet)	4
6	603 00 37-63	Battery, Ventmaster 12-Volt (Dry, also known as moist)	4
7	603 00 37-68	Battery Hold-Down	4
8	531 30 71-60	Bolt, Battery, J-	8
			i:
		·	
		•	
		·	
]	
		.	
	,		
į			



000242-002

OBC, CONTROLLER, AND SOLENOID – ELECTRIC VEHICLE

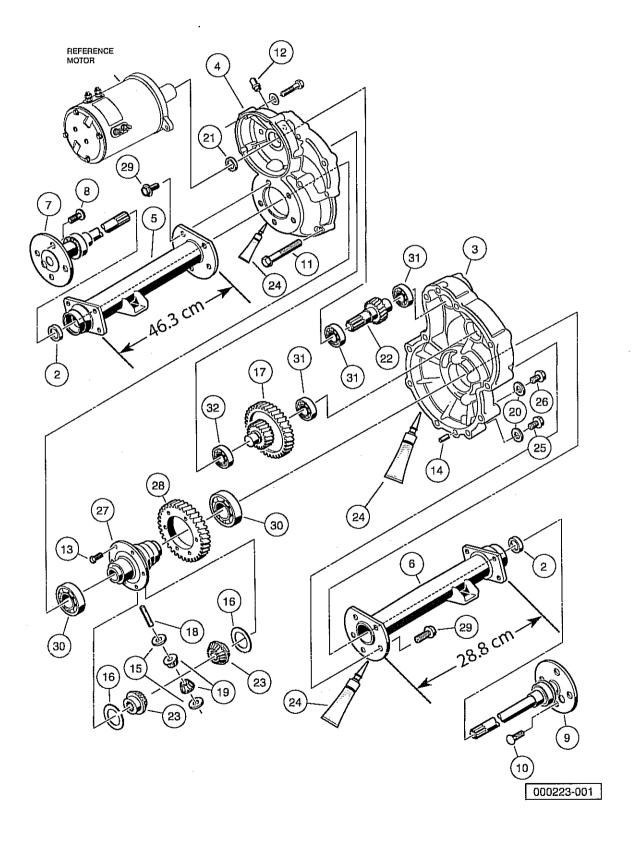
	Y LI II V L				
ITEM	PART NO.	DESCRIPTION	QTY		
		1 2 3 4			
1	603 00 01-34	Screw, 1/4 X 0.625 Hex-Head	9		
2	603 00 02-20	Screw, 5/16-18 X 0.75 Thread-Forming	2		
3	603 00 36-53	Resistor Assembly	1		
4	603 00 02-38	Diode	1		
5	603 00 36-65	Ground Wire Kit, 48-Volt (includes items 6 through 8)	,		
6	N/A		1		
7	N/A	Compression Lug	1		
•	1	Wire Assembly, Black	1		
8	603 00 29-63	Tie Wrap, 8" Nylon	3		
9	603 00 36-92	Solenoid, 48-Volt (includes items 10 through 14)			
10	603 00 01-42	Nut, M8-1.25 Hex	2		
11	603 00 01-84	Lockwasher, 8mm Split	2		
12	N/A	Solenoid, 48-Volt	1		
13	N/A	Washer, Lock	2		
14	N/A	Nut	2		
15	603 00 36-93	Onboard Computer (includes item 16)	1		
16	603 00 37-11	Kit, 6-Pin Wedge Lock	1		
17	603 00 32-21	Screw, 5/16-18 X 1.25 Thrd Frm	2		
18	603 00 37-12	Kit, 6-Pin Receptacle and Wedge Lock	1		
19	603 00 37-17	Plate, Component Common	1		
20	603 00 37-35	Bolt, Controller, Terminal			
21	603 00 37-36	Cover Assembly Controller (includes items 22 through 24)	3		
22		Cover Assembly, Controller (includes items 22 through 24)	1		
	531 30 71-20	Decal, Component Cover	1		
23	603 00 37-37	Cover, Controller	1		
24	603 00 37-38	Gasket, Controller Cover	1		
25		Extrusion, Cover Support	1		
26	603 00 37-40	Terminal Block	1		
27	603 00 37-41	Wire Assy, #10 Black	1		
28	603 00 37-42	Screw, #10-24 X 0.75 Phillips, Thread-Forming	1		
29	603 00 37-43	Kit, Connector, IQ Controller	1		
30	531 30 73-66	Controller, IQ, 48-volt	1		
31	603 00 00-66	Nut, 5/16-18 Hex	1		
32	603 00 00-72	Lockwasher, 5/16 Split	1		
33	603 00 00-93	Tie Wrap, 11" Nylon	1		
34	603 00 29-63	Tie Wrap, 8" Nylon	1		
,		**** Special order item available upon request.	'		
		eposiai ordor item available upon request.			



000363-001

REVERSE BUZZER

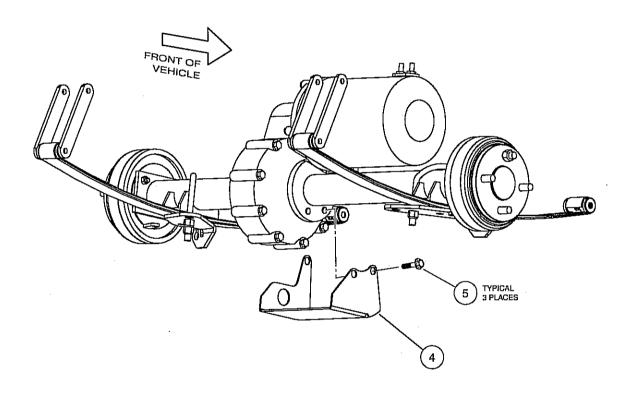
ITEM	PART NO.	DESCRIPTION	QTY
1 2 3 4	603 00 01-40 603 00 03-71 603 00 23-49 603 00 00-86	1 2 3 4 Washer, #4 Flat Buzzer, Reverse (9-48 VDC) Screw, #4-40 X 0.75 Round-Head Machine Nut, #4-40 Hex Machine	1 1
	·		



TRANSAXLE - ELECTRIC VEHICLES

ITEM	PART NO.	DESCRIPTION	QTY
		1 2 3 4	
1	603 00 36-82	Transaxle -12.3 (includes items 2 through 32)	1
2	603 00 30-62	Axle Shaft Oil Seal	2
3	603 00 36-76	Gear Case, Left-Hand	1
4	603 00 36-77	Gear Case, Passenger-Side	1
5	603 00 36-78	Tube, Axle, Passenger-Side	1
6	603 00 36-79	Tube, Axle, Driver-Side	1
7	603 00 36-80	Axle Assembly, Passenger-Side (includes item 8)	1
8	603 00 37-00	Lug Stud	4
9	603 00 36-81	Axle Assembly, Driver-Side (includes item 10)	1
10	603 00 37-00	Lug Stud	4
11	603 00 36-83	Screw, M8-1.25 X 60mm Hex-Head	11
12	603 00 36-84	Breather	1
13	603 00 36-85	Screw, M10-1.25 X 25mm	6
14	603 00 36-86	Pin, 11mm OD X 8.5mm ID X 10mm	2
15	603 00 36-87	Washer, Thrust	2
16	603 00 36-88	Washer, Thrust	2
17	603 00 36-89	Intermediate Shaft Assembly	1
18	603 00 36-98	Pin, 15.99mm X 88.7mm Dowel	1
19	603 00 37-02	Gear, Differential Idler	2
20	603 00 37-03	Gasket	2
21	603 00 37-04	Seal, Lip	1
22	603 00 37-05	Shaft, Input	1
23	603 00 37-06	Gear, Differential	2
24	603 00 06-07	Sealant	A/R
25	603 00 37-18	Plug, M14-1.5 X 12mm Magnetic	1
26	603 00 37-19	Plug, M14-1.5 X 12mm Hex	1
27	603 00 37-56	Housing, Differential, 6 Bolt	1
28	603 00 37-57	Gear, Differential Output, 6-Bolt	1
29	603 00 37-59	Screw, Flg Hd M10 X 1.5 X 30	10
30	603 00 00-75	Inner Axle, Tube Bearing	2
31	603 00 00-76	Bearing	3
32	603 00 29-61	Bearing	1
		Note: If either the Differential Output Gear (item 28) or the Differential Housing (item 27) require replacement, both must be purchased at the same time. Items 27 and 28 are replacements for all gear and differential housing combinations in this transaxle.	

Ε

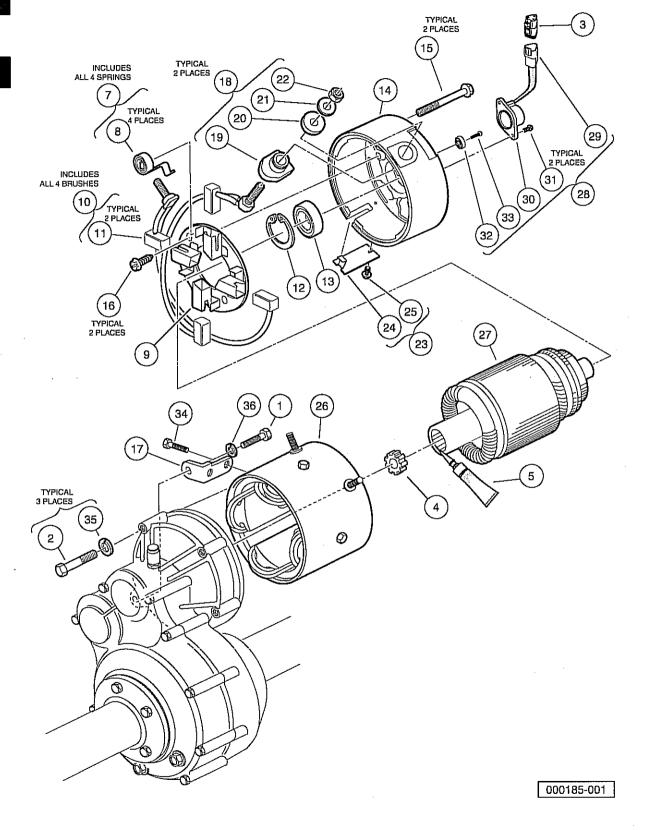


000365-001

DIFFERENTIAL GUARD – HUV4210-EXP

ITEM	PART NO.	DESCRIPTION	QTY
1 2 3 4 5	603 00 36-56 603 00 36-94 603 00 37-13 N/A 603 00 37-59	1 2 3 4 Differential Guard Kit (includes items 2 through 4) Kit - Support Brace Screw, M10-1.50 X 60mm Hex Cap Guard, Elect.axle Differential Screw, Flg Hd M10 X 1.5 X 30	1 2 2 1 3
		·	

Ε



MOTOR (MODEL EJ4-4001) – ELECTRIC VEHICLE

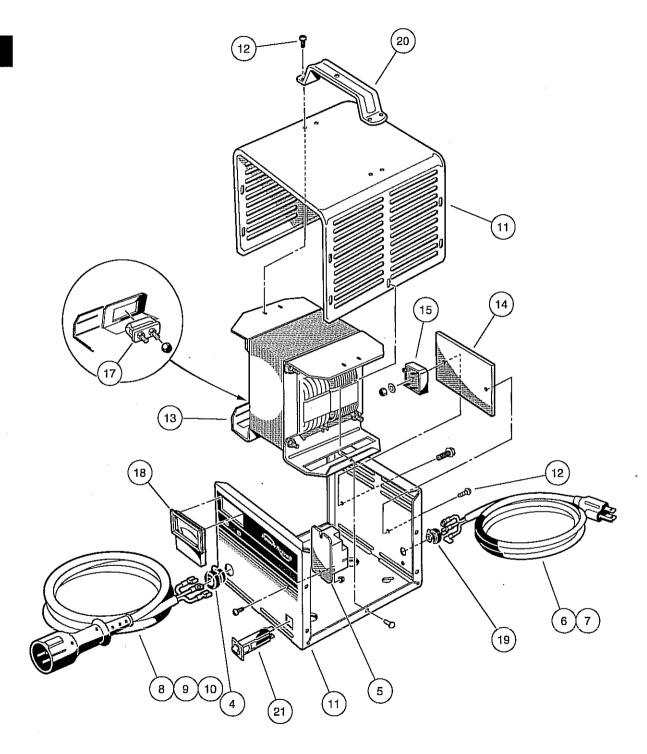
ITEM	PART NO.	DESCRIPTION	QTY
		1 2 3 4	
1	603 00 01-16	Screw, 5/16-18 X 1.00 Hex Cap	1
2	603 00 36-51	Screw, 1/4-20 X 2.25 Hex Cap	3
3	603 00 36-97	Kit, 3-Pin Wedge Lock	
4	603 00 37-34	Bumper, Drive Unit	
5	603 00 37-39	Lubricant, Moly-Teflon (Single-Use Tube)	
6	603 00 37-67	IQ Electric Motor, 48-VDC 3.3 hp (includes items 7 through 34)	
7	603 00 37-22	Spring Kit, Motor Brush (includes item 8)	1
8	N/A	Spring, Brush, Starter/gen	4
9	603 00 37-23	Brush Box Assembly	1
10	603 00 37-24	Brush Kit, Motor (includes item 11)	1
11	N/A	Assembly, Brush and Terminal	2
12	603 00 37-25	Ring, 2.24" Internal Retaining	1
13	603 00 37-26	Bearing, Ball	1
14	603 00 37-27	End Cap, Motor	1
15	603 00 37-28	Screw, 1/4-20 X 2.25 Hex-Head Washer	2
16	603 00 37-29	Screw, #8-32 X .5 Hex-Head	2
17	603 00 37-30	L-Bracket, Motor	1
18	603 00 37-31	Hardware Kit, Motor Terminal (includes items 19 through 22)	2
19	N/A	Bushing, Nylon	2
20	N/A	Washer, Nylon Flat	2
21	N/A	Washer, Flat, 5/16 Steel	2
22	N/A	Nut, Brass Hex, 5/16 - 18	
23	603 00 37-32	Plate Kit, Motor Cover (includes items 24 and 25)	
24	N/A	Assembly, Cover Plate	
25	N/A	Screw, #8-32 x 0.375, Taptite Thread	
26	603 00 37-64	Frame and Field Assembly	
27	603 00 37-65	Armature Assembly	1
28	603 00 37-66	Kit, Speed Sensor (includes items 29 through 33)	1
29	603 00 37-16	Kit, 3-Pin Wedge Lock	
30	N/A	Sensor, Motor Speed, ADC	
31	N/A	Screw, #8-32, Taptite Thread	2
32	N/A	Magnet, ADC Motor	
33	N/A	Screw, 1/4-20 x 0.5	1
34	N/A	Bolt, 1/4 - 20 x 0.73 Thread-Forming	2
35	603 00 00-58	Lockwasher, 1/4 Helical Split	3
36	603 00 00-72	Lockwasher, 5/16 Split	1

Æ

:

BATTERY CHARGER

Ε



000291-001

BATTERY CHARGER (MODEL 22110), DOMESTIC

ITEM	PART NO.	DESCRIPTION	QTY
		1 2 3 4	
1	603 00 20-09	48-V/13-A PowerDrive 2 (9-ft. DC, 6-ft. AC)	1
2	603 00 36-62	48-V/13-A PowerDrive 2 (12-ft. DC, 9-ft. AC)	
3	603 00 36-63	48-V/13-A PowerDrive 2 (20-ft. DC, 9-ft. AC) (includes items 4 through 21)	
4	603 00 36-50	Bushing, DC Cord	1
5	603 00 36-66	Relay, 48-Voit	1
6	603 00 36-67	Cord, AC, 80-Inch (203 cm)	1
7	603 00 36-68	Cord, AC, 108-inch (274 cm)	
8	603 00 36-69	PD2 DC Cordset, 113-inch	
9	603 00 36-70	PD2 DC Cordset, 154-inch	
10	603 00 36-71	Pd2 Dc Cordset 250 Inch	1
11	603 00 37-46	PD2 Case (includes item 12)	1
12	603 00 36-49	Screw, #10 X 0.50 Phillips Pan-Head	12
13	603 00 37-47	PD2 Transformer Asm	1
14	603 00 37-48	PD2 Heatsink	1
15	603 00 37-49	PD2 Diode Bridge w/Film	1
16	603 00 37-50	PD2 Wire Asm	1
17	603 00 37-51	PD2 Fuse Asm	1
18	603 00 37-52	PD2 Ammeter	1
19	603 00 37-53	PD2 AC Cord Bushing	1
20	603 00 37-54	PD2 Handle	1
21	603 00 25-03	Circuit Breaker, 15-Amp/120-Volt	1
	I	listed.	
		iisteu.	
		iisteu.	
		nsteu.	
		listeu.	
		iisteu.	
		nsteu.	
		insteal.	
		insteu.	

F

•

MAINTENANCE AND SERVICE TOOLS

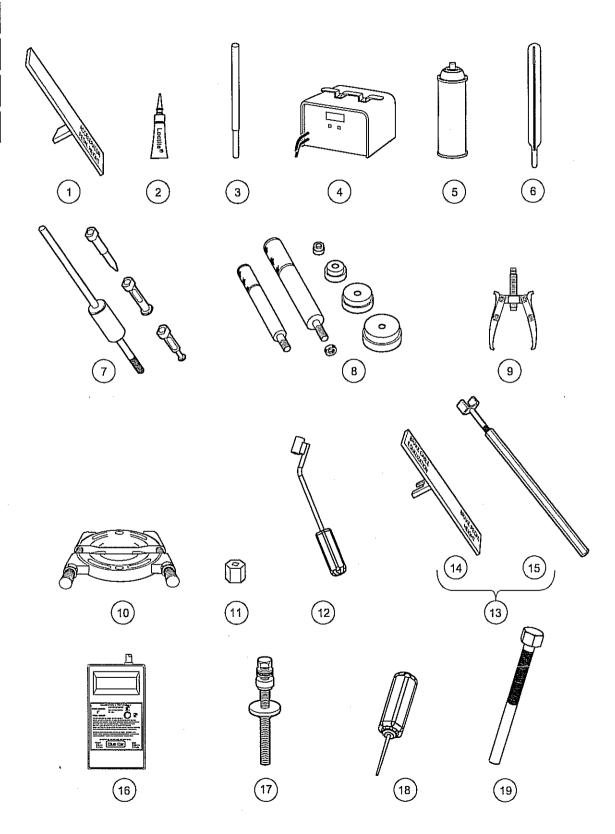
10

G

Ш

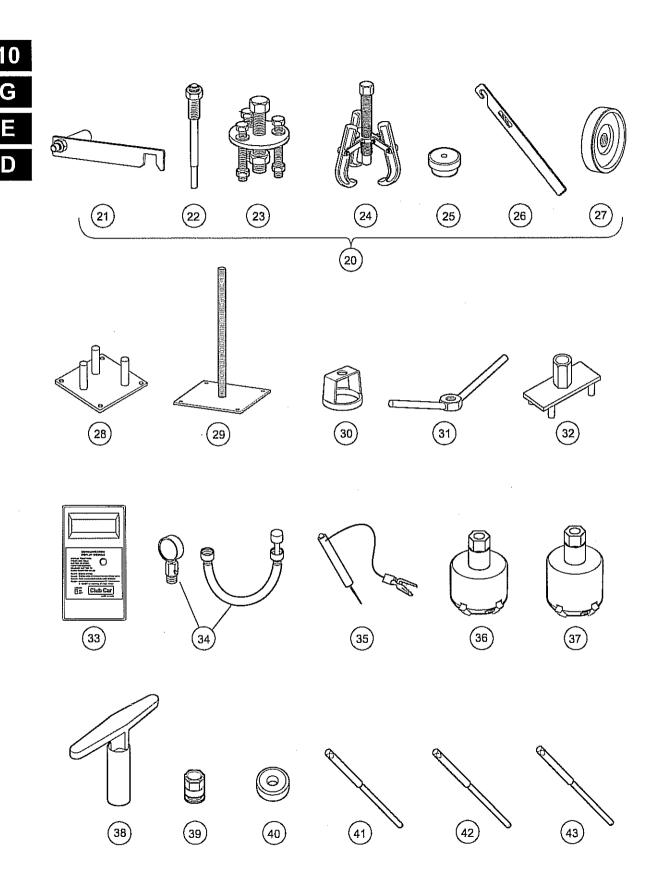
D

10 G E D



MAINTENANCE AND SERVICE TOOLS

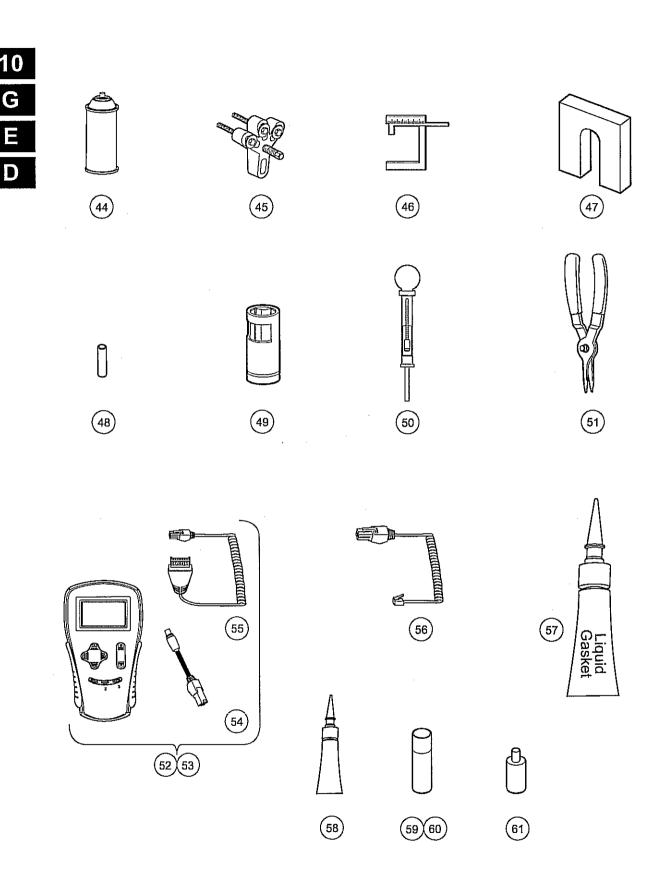
ITEM	PART NO.	DESCRIPTION	QTY DIESEL	QTY GAS	QTY ELEC	
		1 2 3 4				
		The following tool list includes all tools available from Husqvarna for			:	
		maintenance and service procedures for gasoline, electric, and/or				
		diesel vehicles, both past and present models. Be sure to carefully				
		examine the tool list for applicability to your vehicle before ordering.				
1	603 00 18-32	Accelerator Pedal Adjustment Tool		1	1	
2	603 00 18-33	Adhesive, Guide Ring, 3-Gram Tube			1	
3	603 00 18-34	Arbor]	1		
4	603 00 18-35	Battery Discharge Machine, 36/48 Volt			1	
5	603 00 00-03	Battery Terminal Protector Spray	1	1	1	
6	603 00 18-37	Battery Thermometer	1	1	1	
7	603 00 18-38	Bearing and Oil Seal Remover Assembly		1	1	
8	603 00 18-39	Bearing Driver Set		1	1	
9	603 00 18-40	Bearing Puller		1	1	
10	603 00 18-41	Bearing Puller Wedge Attachment	1	1	1	
11	603 00 18-42	Brake Adjustment Tool (used only on vehicles with manually adjusted mechanical brakes)	İ	1	4	
12	603 00 18-43	Brake Cable Release Tool	1		1	
13	603 00 18-44	Brake Pedal Adjustment Tool Kit (includes items 14 and 15)				
14	****	Brake Pedal Adjustment Tool	ł .		;	
15	***	Brake Pedal Tension Tool			;	
16	603 00 18-46	Calibration Test Module			1 1	
17	603 00 18-47	Cam Installation Tool		1		
18	603 00 18-48	Charger Bezel Tool	[1	
19	603 00 18-49	Clutch Removal Tool (for 4x4 vehicles)			1	ŀ
		Please refer to the maintenance and service manual				
		for proper tool application.				
	****	Special order item available upon request				
	-	Special order item available upon request				
		·	•			
					•	
			•			
L	1		L	l		1



Page 10-4 2005-2006 HUV4210-E and HUV4210-EXP Electric Vehicle Illustrated Parts List

MAINTENANCE AND SERVICE TOOLS, CONTINUED

ITEM	PART NO.	DESCRIPTION	QTY DIESEL	QTY GAS	QTY ELEC	
•••		1 2 3 4				Ī
20	603 00 18-50	Clutch Tool Kit (includes items 21 - 27)		1		H
21	603 00 18-51	Clutch Alignment Tool (for pre-unitized transaxle				ī
		vehicles built prior to 1997 model year)		1	. 1	
22	603 00 18-52	Drive Clutch Puller (for Kawasaki engines only)		1		Ξ
23	603 00 18-53	Drive Clutch Hub Puller (for Kawasaki engines only)		1		
24	603 00 18-54	Driven Clutch Cam Puller (for Kawasaki engines only)		1		
25	603 00 18-55	Driven Clutch Puller Plug (for Kawasaki engines only)		1		
26	603 00 18-56	Drive Clutch Holder Tool Assembly (for Kawasaki engines only)		1		
27	603 00 18-57	Press Weldment (for Kawasaki engines only)		1		
28	603 00 18-58	Drive ClutchFixed Sheave Tool (for 4x4 vehicles)			1	
. 29	603 00 18-60	Driven Clutch Spring Compression Base (for use with items 30 and 31) (for 4x4 vehicles)	1	1		
30	603 00 18-61	Driven Clutch Spring Compression Collar (for use with items 29 and 31) (for 4x4 vehicles)		1		
31	603 00 18-62	Driven Clutch Spring Compression Nut (for use with items 29				
		and 30) (for 4x4 vehicles)	1	1		
32	603 00 18-59	Drive Clutch Spider Removal Tool				
		(for 4x4 vehicles)		1		
33	603 00 18-63	Communication Display Module			1	
34	603 00 18-64	Compression Gauge and Adapter		1		
35	603 00 18-67	Continuity Tester		1	1	
36	603 00 29-35	Cutter, Valve Seat, #122		1		
37	603 00 29-36	Cutter, Valve Seat #115		1		
38	603 00 29-38	Wrench, T, #505		1		
39	603 00 29-38	Adapter, T-Wrench		1		
40	603 00 18-75	Cutter, Valve Seat, 60 Degree (requires item 51) (for Honda GX620 Gasoline Engines)		1		
41	603 00 29-39	Pilot, 6.6 MM	,	1		
42	603 00 29-40	Pilot, 6.62 MM		1		
43	603 00 29-41	Pilot, 6.65 MM		1		
		Please refer to the maintenance and service manual for proper tool application.				
		-				

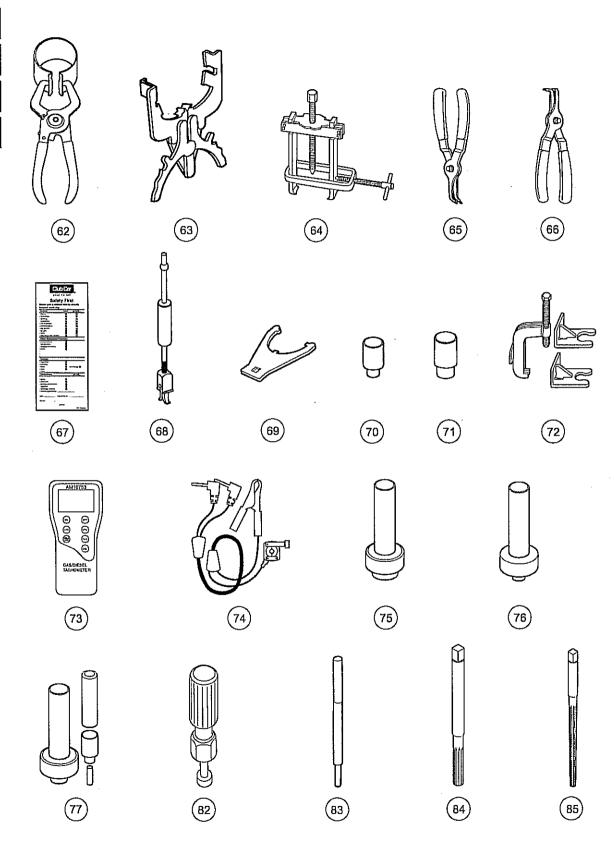


Page 10-6 2005-2006 HUV4210-E and HUV4210-EXP Electric Vehicle Illustrated Parts List

MAINTENANCE AND SERVICE TOOLS, CONTINUED

ITEM	PART NO.	DESCRIPTION	QTY DIESEL	QTY GAS	QTY ELEC
		1 2 3 4			***************************************
44	603 00 00-01	Dry Moly Lubricant	1	1	1
45	603 00 18-81	Flywheel Puller Kit (for Kawasaki Engines)			ı
46	603 00 18-83	Gauge, Carburetor Float Level		'	
	000 00 10-00	(for Honda GX620 Gasoline Engines)	1	1	
47	603 00 18-86	Gear Yoke	1		4
48	603 00 18-87	Governor Shaft Installation Tool (for Kawasaki Engine Vehicles)	'	l '	1
49	603 00 18-89			1	
49 50	603 00 18-90	Hydraulic Brake Adjuster (for HUV 4213)		۱.	1
51	603 00 18-90	Hydrometer	1	1	1
		Internal Retaining Ring Pliers	1	1	1
52	603 00 26-87	IQ Display Module (IQDM) Kit (for electric vehicles only)			1
53	603 00 33-69	IQ Display Module (IQDM-P) Kit (for electric vehicles only) (includes items 54 and 55)			1
54	603 00 18-94	Adaptor, Cable			1
55	603 00 18-95	IQDM Series 2 Cable			1
56	603 00 18-96	IQDM Series 1 Cable (replacement)			1
57	603 00 06-07	Liquid Gasket (transaxle case)		1	1
58	603 00 29-92	Moly-Teflon Lubricant (4-oz. (113-gram) tube)	i .	'	1
59	603 00 33-70	Paint, Touch-Up – Beige		1	1
59	603 00 33-71	Paint, Touch-Up – Black			1
59	603 00 33-72	Paint, Touch-Up – Brack			I
59	603 00 33-72				ا
59 59	1	Paint, Touch-Up – Classic Blue (Navy)	_		1
	603 00 33-74	Paint, Touch-Up – Dark Gray		1	1
59 50	603 00 33-75	Paint, Touch-Up – Dark Green		1	1
59	603 00 33-76	Paint, Touch-Up – Gray	1	1	1
59	603 00 33-77	Paint, Touch-Up – Red	1	1	1
59	603 00 33-78	Paint, Touch-Up Royal Blue (Pacific Blue)] :	1	1
59	603 00 33-79	Paint, Touch-Up – White	1	1	1
60	603 00 33-80	Paint, Precedent Underbody – Gray	1	1	1
61	603 00 33-81	Paint Pen, Touch-Up, Precedent Underbody – Black	1	1	1
		Please refer to the maintenance and service manual for proper tool application.			
		·			

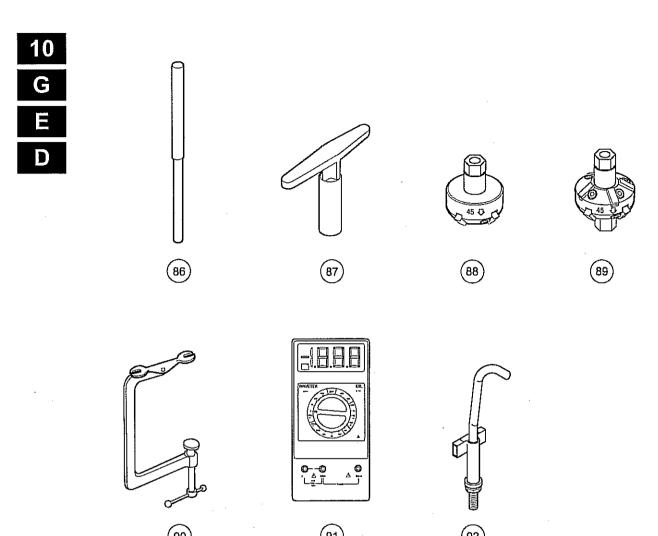
10 G E D



Page 10-8 2005-2006 HUV4210-E and HUV4210-EXP Electric Vehicle Illustrated Parts List


MAINTENANCE AND SERVICE TOOLS, CONTINUED

ITEM	PART NO.	DESCRIPTION	QTY DIESEL	QTY GAS	QTY ELEC	
		1 2 3 4				Ī
62	603 00 19-10	Piston Ring Compressor Kit (FE290, FE350 and FE400 engines)	l.	1		ı
63	603 00 19-11	Piston Ring Pliers (for Kawasaki Engines)	ļ .	1		
64	603 00 19-13	Puller, Special Use (for Kubota D722 Diesel Engines)	1 1			I
65	603 00 19-14	Retaining Ring Pliers, 45° External		1	1 1	Ξ
66	603 00 19-15	Retaining Ring Pliers, 90° Internal		1	1	ı
67	603 00 19-16	Safety First Card (50 per pack)		1	1	1
68	603 00 19-17	Seal Puller		1	1	
69	603 00 19-18	Spanner Wrench (for coil over shock front suspension vehicles only)		1	·	
70	603 00 19-19	Steering Column Bearing Press Tool		1	1 1	
71	603 00 19-20	Steering Column Retaining Ring Tool		1	1	
72	603 00 19-21	Steering Wheel Puller Tool	1	1	1	
73	603 00 20-07	Tachometer (includes gasoline engine pick up lead only)		1	'	
74	603 00 19-23	Tachometer Diesel Probe (for use with item 73)	i	•		
75	603 00 19-24	Transaxle Axle Seal Tool	'	4		
76	603 00 19-25	Transaxle Pinion Seal Tool]			
77	603 00 19-26	Transmission Tool Kit	}			
78	603 00 00-05	Tune-Up Kit, All OHV (for Kawasaki Engines) (includes air filter, spark plug, oil filter, fuel filters) (not shown)		1		
79	603 00 00-35	Tune-Up Kit, Gx620 (for Honda Engines) (includes air filter, spark plug, oil filter, fuel filters) (not shown)		1		
80	603 00 00-40	Tune-Up Kit, D722 (for Kubota Engines) (includes air filter, oil filter, fuel filters, water separator filter) (not shown)	1			
81	603 00 36-13	Tune-Up Kit, Precedent (for FE290/350 Engines) (includes air filter, spark plug, oil filter, fuel filters) (not shown)			1	
82	603 00 19-28	Valve Clearance Adjuster Screw Holder (for FE290 engines only)		1		
83	603 00 19-29	Valve Guide Driver (for Honda GX620 Gasoline Engines)		1		
84	603 00 19-30	Valve Guide Reamer (FE290, FE350, and FE400 only)	•	1		
85	603 00 19-31	Valve Guide Reamer, 6.6 mm (for Honda GX620 Gasoline Engines)		1		



MAINTENANCE AND SERVICE TOOLS, CONTINUED

ITEM	PART NO.	DESCRIPTION	QTY DIESEL	QTY GAS	QTY ELEC	1
86 87 88 89 90 91 91	603 00 19-27 603 00 18-78 603 00 18-36 603 00 01-00 603 00 00-43 603 00 00-38 603 00 27-87	1 2 3 4 Valve Seat Cutter Guide	1	1 1 1 1 1 1	1	
. A state of the s	an and a second an					
			TATION IN COLUMN TO THE PARTY OF THE PARTY O			



Daniel Maria	han and Dana	603 00 01-21	A 5	ED2 00 0E 40	E 7
Part Num	ber and <i>Pag</i> e	603 00 01-21	4-5 1-19	603 00 05-49	5-7 5-7
3/8-amp fuse	6-15	603 00 01-25		603 00 05-50	
531 30 71-19	3-3		4-9	603 00 05-51	5-7 - 7
531 30 71-20	3-3, 6-19	603 00 01-27	•	603 00 05-52	5-7
531 30 71-37	3-5	603 00 01-30		603 00 05-53	
531 30 71-38	3-5	603 00 01-32	1-15	603 00 05-77	4-7
531 30 71-52	1-3	603 00 01-34	· ·	603 00 05-78	5-11
531 30 71-60	6-17		1-25, 5-11, 5-15	603 00 06-07	-
531 30 73-66	6-19	603 00 01-39	1-17	603 00 06-17	4-9
603 00 00-01	10-7	603 00 01-40		603 00 06-96	1-3
603 00 00-03	10-3	603 00 01-42		603 00 06-97	4-9
603 00 00-05	10-9	603 00 01-47		603 00 07-29	1-3
603 00 00-24	2-3	603 00 01-48	<i>5</i> -3	603 00 07-37	1-3
603 00 00-33	2-3	603 00 01-66	5-7	603 00 07-61	6-7
603 00 00-35	10-9	603 00 01-67	5-7	603 00 07-62	6-7
603 00 00-38	10-11	603 00 01-68	<i>5-</i> 7	603 00 07-80	1-25
603 00 00-40	10-9	603 00 01-69	5-7	603 00 08-01	6-7
603 00 00-43	10-11	603 00 01-70	5-7	603 00 08-68	5-3
	1-23	603 00 01-71	6-15	603 00 08-69	1-25
	1-15, 1-23, 1-25	603 00 01-75	4-7	603 00 08-70	1-5, 1-7
	1-3, 1-17, 1-19, 1-25, 6-13	603 00 01-84	6-19	603 00 08-76	1-5, 1-7
	1-25, 4-9, 5-3, 5-7	603 00 01-91	6-7	603 00 08-82	4-5
603 00 00-56	5-11	603 00 01-92	4-9	603 00 13-08	1-5, 1-7
603 00 00-58	8-3	603 00 01-93	4-3	603 00 16-77	6-9
603 00 00-62	4-5	603 00 01-94	4-9	603 00 17-98	6-9
603 00 00-63		603 00 02-12	5-3	603 00 17-99	6-9
	1-21, 4-5, 4-7, 4-9	603 00 02-13	5-3	603 00 18-32	10-3
		603 00 02-16	5-3	603 00 18-33	10-3
603 00 00-66		603 00 02-17	5-3	603 00 18-34	10-3
603 00 00-68	4-9, 5-7 5-12	603 00 02-18	5-3	603 00 18-35	10-3
603 00 00-70	5-13	603 00 02-20	5-3, 6-19	603 00 18-36	10-11
603 00 00-72	5-3, 6-19, 8-3	603 00 02-22	1-17	603 00 18-37	10-3
603 00 00-74	1-21	603 00 02-33	<i>5-15</i>	603 00 18-38	10-3
603 00 00-75	7-3 7-3	603 00 02-38	6-19	603 00 18-39	10-3
		603 00 02-54	1-23	603 00 18-40	10-3
	1-21, 4-5, 4-7, 4-9	603 00 02-63	1-25, 5-11, 5-15	603 00 18-41	10-3
	4-5, 4-9		5-7, 5-9, 5-13	603 00 18-42	10-3
	1-17, 1-21, 1-25	603 00 02-68	6-11	603 00 18-43	10-3
603 00 00-86	6-21	603 00 02-81	5-3	603 00 18-44	10-3
603 00 00-88	5-13	603 00 02-90	5-9	603 00 18-46	10-3
6-13	1-3, 1-17, 1-21, 1-25, 4-9,	603 00 02-91	5-11	603 00 18-47	10-3
603 00 00-90	6-12	603 00 02-92	5-11	603 00 18-48	10-3
603 00 00-91	6-13 1-17	603 00 03-71	6-21	603 00 18-49	10-3
603 00 00-93	6-19	603 00 03-86	5-3	603 00 18-50	10-5
	1-15, 4-9, 5-3, 5-7, 5-9, 5-11,	603 00 03-89	5-5	603 00 18-51	10-5
603 00 00-95 <i>5-15</i>	1-10, 4-9, 5-3, 5-7, 5-9, 5-11,	603 00 03-90	5-3	603 00 18-52	10-5
603 00 00-96	1-25, 5-11, 5-15	603 00 03-92	4-9	603 00 18-53	10-5
603 00 01-00	10-11	603 00 03-93	4-9	603 00 18-54	10-5
603 00 01-01	1-23, 5-9	603 00 03-95	4-9	603 00 18-55	10-5
603 00 01-01	5-15	603 00 04-32	4-9	603 00 18-56	10-5 10-5
603 00 01-04	5-11	603 00 04-32	1-21	603 00 18-57	10-5
603 00 01-08		603 00 04-90	4-9	603 00 18-58	10-5 10-5
603 00 01-12	1-11 4-7	603 00 04-99	4-9	603 00 18-59	10-5 10-5
603 00 01-12		603 00 05-06	6-15	603 00 18-60	10-5 10-5
603 00 01-15	1-25, 4-5 4-5	603 00 05-21	1-25	603 00 18-61	10-5 10-5
603 00 01-16	8-3	603 00 05-21	4-9	603 00 18-62	10-5 10-5
202 00 01-10	U-U	300 00 00-20	→ ₩	300 00 10-02	10-0

603 00 18-63	10-5	603 00 23-01	1-23	603 00 30-48	1-21
603 00 18-64	10-5	603 00 23-02	1-21	603 00 30-49	5-11
603 00 18-67	10-5	603 00 23-04	1-21	603 00 30-52	5-15
603 00 18-75	10-5	603 00 23-05	1-21	603 00 30-53	5-3
603 00 18-78	10-11	603 00 23-14	2-3	603 00 30-54	5-7
603 00 18-81	10-7	603 00 23-15	2-3	603 00 30-56	5-15
603 00 18-83	10-7	603 00 23-16	1-21	603 00 30-62	7-3
603 00 18-86	10-7	603 00 23-19	1-23	603 00 30-63	5-3
603 00 18-87	10-7	603 00 23-21	1-25	603 00 30-64	4-5
603 00 18-89	10-7	603 00 23-29	1-15	603 00 30-65	4-5
603 00 18-90	10-7	603 00 23-30	1-15	603 00 30-66	1-23, 4-5
603 00 18-92	10-7	603 00 23-31	1-15	603 00 30-67	1-13
603 00 18-94	10-7	603 00 23-35	1-23	603 00 30-69	4-3
603 00 18-95	10-7	603 00 23-39	2-5	603 00 30-71	5-3
603 00 18-96	10-7	603 00 23-49	6-21	603 00 30-72	5-3
603 00 19-10	10-9	603 00 23-52	1-21	603 00 30-73	5-3
603 00 19-11	10-9	603 00 23-64	5-13	603 00 30-74	5-9
603 00 19-13	10-9	603 00 23-65	5-13	603 00 30-75	
603 00 19-14	10-9	603 00 23-66	1-21	603 00 30-76	5-15
603 00 19-15	10-9	603 00 23-68	1-3	603 00 30-77	5-15
603 00 19-16	10-9	603 00 23-69	3-7	603 00 30-78	5-15
603 00 19-17	10-9	603 00 25-03	9-3	603 00 30-79	5-15
603 00 19-18	10-9	603 00 26-01	4-5	603 00 30-80	5-15
603 00 19-19	10-9	603 00 26-87	10-7	603 00 30-81	1-3
603 00 19-20	10-9	603 00 27-87	10-11	603 00 30-86	5-3 5-3
603 00 19-21	10-9	603 00 29-35	10-5	603 00 30-87	5-9
603 00 19-23	10-9	603 00 29-36	10-5	603 00 30-88	5-9 5-44
603 00 19-24	10-9	603 00 29-38	10-5	603 00 30-90	5-11 5-0
603 00 19-25	10-9	603 00 29-39	10-5	603 00 30-91	5-9
603 00 19-26	10-9	603 00 29-40	10-5	603 00 30-92	5-11
603 00 19-27	10-11 10-9	603 00 29-41 603 00 29-49	10-5 1-17	603 00 31-53 603 00 31-54	1-19 1-17
603 00 19-28 603 00 19-29	10-9 10-9	603 00 29-61	7-17 7-3	603 00 31-55	4-5
603 00 19-30	10-9	603 00 29-63	5-7, 6-13, 6-19	603 00 31-56	1-17
603 00 19-31	10-9	603 00 29-92	10-7	603 00 31-59	5-15
603 00 19-31	6-9	603 00 30-05	6-5	603 00 31-60	5-75 5-9
603 00 20-07	10-9	603 00 30-22	5-15	603 00 31-61	5-3 5-3
603 00 20-09	9-3	603 00 30-28	3-5	603 00 31-62	5-3
603 00 20-19	3-5	603 00 30-29	3-7	603 00 31-63	5-3
603 00 20-20	3-5	603 00 30-30	3-7	603 00 31-75	4-3
603 00 20-39	5-9	603 00 30-31	6-7	603 00 31-79	4-3
603 00 20-40	5-7, 5-9	603 00 30-32	6-7	603 00 31-80	4-3
603 00 20-58	5-11	603 00 30-33	6-7	603 00 31-81	4-3
603 00 21-60	1-23	603 00 30-34	5-11	603 00 31-82	4-3
603 00 22-38	4-9	603 00 30-36	5-9	603 00 31-83	4-3
603 00 22-59	1-19	603 00 30-37	4-5	603 00 31-85	4-3
603 00 22-69	5-13	603 00 30-38	4-3	603 00 31-86	4-3
603 00 22-77	1-15	603 00 30-39	4-5	603 00 31-87	4-3
603 00 22-92	1-17	603 00 30-40	4-5	603 00 31-88	4-3
603 00 22-94	1-23	603 00 30-41	4-5	603 00 31-89	4-3
603 00 22-95	1-23	603 00 30-42	4-5	603 00 31-90	4-3
603 00 22-96	1-23	603 00 30-43	4-5	603 00 31-91	4-3
603 00 22-97	1-23	603 00 30-44	4-3	603 00 31-95	1-17
603 00 22-98	1-23	603 00 30-45	5-3	603 00 31-99	4-9
603 00 22-99	1-23	603 00 30-46	4-5	603 00 32-00	4-5
603 00 23-00	1-23	603 00 30-47	<i>5-7, 5-9</i>	603 00 32-01	5-7

603 00 32-02	5-7	603 00 33-72	10-7	603 00 36-81	7-3
603 00 32-03	5-7	603 00 33-73	10-7	603 00 36-82	7-3
603 00 32-04	5-7	603 00 33-74	10-7	603 00 36-83	7-3
603 00 32-05	<i>5</i> -7	603 00 33-75	10-7	603 00 36-84	7-3
603 00 32-06	5-7	603 00 33-76	10-7	603 00 36-85	7-3
603 00 32-21	1-21, 6-19	603 00 33-77	10-7	603 00 36-86	7-3
603 00 32-37	4-7	603 00 33-78	10-7	603 00 36-87	7-3
603 00 32-40	1-3, 1-19	603 00 33-79	10-7	603 00 36-88	7-3
603 00 32-46	5-3	603 00 33-80	10-7	603 00 36-89	7-3
603 00 32-47	1-19	603 00 33-81	10-7	603 00 36-90	6-13
603 00 32-48	1-19	603 00 35-90	1-3, 6-7	603 00 36-91	6-13
603 00 32-49	4-7	603 00 36-13	10-9	603 00 36-92	6-19
603 00 32-50	1-19	603 00 36-29	1-17	603 00 36-93	6-19
603 00 32-51	4-7	603 00 36-32	5-9	603 00 36-94	7- 5
603 00 32-52	1-17	603 00 36-33	5-15	603 00 36-97	6-11, 6-13, 8-3
603 00 32-53	1-25	603 00 36-34	5-15	603 00 36-98	7-3
603 00 32-54	1-21	603 00 36-37	1-19	603 00 37-00	7-3
603 00 32-57	1-13	603 00 36-40	5-13	603 00 37-01	6-13
603 00 32-58	5-13	603 00 36-42	5-13	603 00 37-02	7-3
603 00 32-59	5-13	603 00 36-43	1-21	603 00 37-03	7-3
603 00 32-60	5-13	603 00 36-44	1-23	603 00 37-04	7-3
603 00 32-68	1-21	603 00 36-45	1-21	603 00 37-05	7-3
603 00 32-69	1-21	603 00 36-46	1-21	603 00 37-06	7-3
603 00 32-70	5-15	603 00 36-47	1-7	603 00 37-09	6-13
603 00 32-72	1-3	603 00 36-49	9-3	603 00 37-10	6-13
603 00 32-73	1-3	603 00 36-50	9-3	603 00 37-11	6-19
603 00 32-75	1-17	603 00 36-51	8-3	603 00 37-12	6-19
603 00 32-76	1-3	603 00 36-52	6-17	603 00 37-13	7-5
603 00 32-77	<i>5-5</i>	603 00 36-53	6-19	603 00 37-14	6-11
603 00 32-78	1-11	603 00 36-54	6-17	603 00 37-16	6-13, 8-3
603 00 32-79	1-3	603 00 36-55	6-15	603 00 37-17	6-19
603 00 32-81	1-25	603 00 36-56	7-5	603 00 37-18	7-3
603 00 32-85	1-9	603 00 36-57	6-17	603 00 37-19	7-3
603 00 32-86	2-3	603 00 36-58	6-15	603 00 37-20	6-11
603 00 32-87	1-25	603 00 36-59	6-15	603 00 37-21	6-11
603 00 32-88	1-25	603 00 36-60	6-15	603 00 37-22	8-3
603 00 32-89	1-3	603 00 36-61	6-15	603 00 37-23	8-3
603 00 32-90	1-3	603 00 36-62	9-3	603 00 37-24	8-3
603 00 32-91	5-5	603 00 36-63	9-3	603 00 37-25	8-3
603 00 32-92	1-25	603 00 36-64	6-7	603 00 37-26	8-3
603 00 32-96	1-3, 1-9, 1-11	603 00 36-65	6-19	603 00 37-27	8-3
603 00 32-97	5-11	603 00 36-66	9-3	603 00 37-28	8-3
603 00 32-98	1-5	603 00 36-67	9-3	603 00 37-29	8-3
603 00 32-99	3-7	603 00 36-68	9-3	603 00 37-30	8-3
603 00 33-02	4- 5	603 00 36-69	9-3	603 00 37-31	8-3
603 00 33-03	5-9	603 00 36-70	9-3	603 00 37-32	8-3
603 00 33-04	5-9	603 00 36-71	9-3	603 00 37-33	6-13
603 00 33-05	5-11	603 00 36-72	6-7	603 00 37-34	8-3
603 00 33-08	5-7, <i>5</i> -9	603 00 36-73	6-13	603 00 37-35	6-19
603 00 33-09	5-7, 5-9	603 00 36-74	6-13	603 00 37-36	6-19
603 00 33-10	5-11	603 00 36-75	6-15	603 00 37-37	6-19
603 00 33-11	5-9	603 00 36-76	7-3	603 00 37-38	6-19
603 00 33-24	3-3	603 00 36-77	7-3	603 00 37-39	8-3
603 00 33-69	10-7	603 00 36-78	7-3	603 00 37-40	6-19
603 00 33-70	10-7	603 00 36-79	7-3	603 00 37-41	6-19
603 00 33-71	10-7	603 00 36-80	7-3	603 00 37-42	6-19

603 00 37-43 6-19	frame and field (motor) 8-3	box
603 00 37-44	headlight 6-9	dash 1-9
603 00 37-45 6-13	inner ball joint 5-7	glove 1-11
603 00 37-46 9-3	kingpin 5-11	steering gear 5-7
603 00 37-47 9-3	ratchet 4-5	brace, seat support cross 1-21
603 00 37-48 9-3	steering shaft 5-3	bracket 5-15
603 00 37-49 9-3	axle 7-3	steering column 5-3
603 00 37-50 9-3	axle guard 7-5	steering column mounting 5-3
603 00 37-51 9-3	axle shaft oil seal 7-3	Tow/Run switch 6-13
603 00 37-52 9-3	axle tube 7-3	brake adjusting mechanism 4-3
603 00 37-53 9-3	В	brake adjustment tool 10-3
603 00 37-54 9-3		brake backing plate 4-3
603 00 37-55 6-7	backing plate, brake 4-3	brake cable 4-7
603 00 37-56 7-3	backrest assembly 1-21	brake cable equalizer 4-7
603 00 37-57 7-3	ball joint 4-5, 5-7, 5-9	brake cable hanger 4-7
603 00 37-59 7-3, 7-5	ball joint, left-hand thread 5-7, 5-9	brake cable release tool 10-3
603 00 37-60 6-7	bar, drive 6-11	brake cluster 4-3
603 00 37-61	bar, nerf 1-15	brake drum 4-3
603 00 37-62 6-17	battery charger 9-3	brake lever 4-3
603 00 37-63 6-17	battery charger case 9-3	brake mounting block 4-5
603 00 37-64	battery charger handle 9-3	brake pedal 4-5
603 00 37-65 8-3	battery charger transformer 9-3	brake pedal adjustment tool 10-3
603 00 37-66 8-3	battery condition indicator, 48-volt 6-7	brake pedal pad 4-5
603 00 37-67 <i>8</i> -3	battery discharge machine 10-3	brake pedal tension tool 10-3
603 00 37-68 6-17	battery hold-down, 12-volt 6-17	brake return spring 4-7
Α	battery light 6-7	brake self-adjusting mechanism 4-3
Α	battery terminal protector spray 10-3	brake shoe 4-3
AC cord 9-3	battery thermometer 10-3	brake spring 4-3
AC cord bushing 9-3	battery, 12-volt, Trojan T1275, moist 6-17	breaker, circuit 9-3
accelerator bracket and bearing assembly	battery, 12-volt, Trojan T1275, wet 6-17	breather 7-3
4-9	bearing 7-3	brush 8-3
accelerator pedal 4-9	ball (motor) 8-3	brush box assembly 8-3
accelerator pedal adjustment tool 10-3	ball (steering pinion) 5-7	brush guard 1-7
accelerator pivot rod 4-9	inner axle tube 7-3	brush guard support 5-11
accelerator return spring 4-9	lower pinion (steering) 5-7	brush rigging 8-3
accessory receptacle 6-7	pivot support 4-9	brush spring 8-3
adapter	steering shaft 5-3	bulb, headlight 6-9
cable (IQDM) 10-7	thrust 5-11	bumper
adhesive, guide ring 10-3	bearing and oil seal remover 10-3	cast 1-5
adjuster	bearing driver set 10-3	drive unit (motor) 8-3
hydraulic brake 10-7	bearing puller 10-3	jounce 5-15
ammeter 9-3	bearing puller wedge 10-3	rubber . 1-11, 1-25, 4-5
angled bumper mount 5-15	bearing seal 5-3	side trim 1-13
A-plate strap 5-9	bearing seat 5-3	spring return 4-9
A-plate, delta 5-9	bed 1-23	bumper mount, angled 5-15
arbor 10-3	bed support 1-21	bushing
armature 8-3	bed support stiffener 1-25	AC cord 9-3
armrest 1-19	bed, cargo 1-23	bronze 5-13
assembly	bellows 5-7	nylon 4-5
accelerator bracket and bearing 4-9	block, brake-mounting 4-5	spindle 5-13
accelerator pivot rod 4-9	body kick plate 1-17	steel 1-25, 5-11, 5-15
backrest 1-21	body, rear 1-17	urethane 1-25, 5-9, 5-11, 5-15
bearing, steering shaft 5-3	bolt, J- 6-17	buzzer, reverse 6-21
brake lever 4-3	bolt, U- 5-15	С
delta A-plate 5-9	boot, steering column 5-3	
delta shock and gear support 5-9	boot, switch 6-13	cable

brake 4-7	cutter, valve seat 10-5, 10-11	extrusion 6-19
IQDM 10-7		
cable retainer 1-17	D	F
cable, cargo bed 1-23	dash <i>1-3</i>	fender 1-17
calibration test module 10-3	dash box 1-9	fitting, thread-forming grease 5-7, 5-9, 5-13
cam installation tool 10-3	DC cord set 9-3	floor mat 1-3
сар	decal	flywheel puller 10-7
dust <i>6-13</i>	component cover 3-3, 6-19	FNR switch case 6-13
carburetor float level tool 10-7	crush area 3-5	frame and field assembly (motor) 8-3
card, safety first 10-9	crush warning 3-5	front body support 1-17
cargo bed 1-23	Husqvarna 3-7	front hub 5-13
cargo bed hinge 1-25	Husqvarna cowl 3-7	front shock absorber 5-9
case	instrument panel warning 3-5	front spring retainer plate 5-11
battery charger 9-3	operating instructions 3-5	fuse 6-15
FNR switch 6-13	owner notice 3-3	3/8-amp 6-15
gear 7-3	Tow/Run switch warning 3-3	charger 9-3
cast bumper 1-5	delta A-plate 5-9	sittings. 5 5
catch, tilt bed 1-23	delta A-plate sub-assembly 5-9	G
center, steering wheel 5-5	delta shock and gear support 5-9	-
charger bezel tool 10-3	diesel tachometer probe 10-9	gasket 7-3
charger, battery 9-3	differential 7-3	controller cover 6-19
circuit breaker 9-3	differential gear 7-3	liquid 7-3, 10-7
clevis, upper delta 5-11	differential guard 7-5	seat 1-19
cluster, brake 4-3	differential housing 7-3	gauge, compression 10-5
clutch alignment tool 10-5	dlode 6-19	gear
clutch removal tool 10-3	diode, rectifier 9-3	case 7-3
clutch tool kit 10-5	drive bar 6-11	differential 7-3
column, steering 5-3	drive clutch fixed sheave tool 10-5	differential idler 7-3
communication display module 10-5		differential output 7-3
component mounting plate 6-19	drive clutch holder tool 10-5	gear yoke 10-7
compression gauge 10-5	drive clutch hub puller 10-5	glove box 1-11
compression lug 6-19	drive clutch puller 10-5	governor shaft installation tool 10-7
compressor, piston ring 10-9	drive clutch spider removal tool 10-5	guard, brush 1-7
compressor, valve spring 10-11	drive unit 7-3	guard, differential 7-5
computer, onboard 6-19	drive unit bumper 8-3	guide
connector, four-pin 6-13	drive unit guard 7-5	valve seat cutter 10-11
connector, speed controller 6-19	driven clutch cam puller 10-5	guide ring adhesive 10-3
continuity tester 10-5	driven clutch puller plug 10-5	
controller cover 6-19	driven clutch spring compression base tool 10-5	H
controller cover gasket 6-19	driven clutch spring compression collar tool	handle, battery charger 9-3
controller, motor speed 6-19	10-5	hanger, brake cable 4-7
cord set, DC 9-3	driven clutch spring compression nut tool	harness, headlight 6-9
cord, AC 9-3	10-5	harness, wire 6-5
cover	drum, brake 4-3	headlight assembly 6-9
controller 6-19	dry moly lubricant 10-7	headlight bulb 6-9
cowl 1-3	dust cap 6-13	headlight harness 6-9
	dust cover 4-3, 5-3	headlight spacer 6-9
dust 4-3, 5-3		heatsink 9-3
steering column 5-3	E	hill brake rod 4-5
cover plate 8-3		hill brake weld assembly 4-5
cowl 1-3	eccentric adjustment screw 5-11	hinge plate 1-17, 1-19
cowl cover 1-3	E-clip 4-7	hinge support 1-25
cowl support 1-3	electrical component mounting plate 6-19	hinge, cargo bed 1-25
cross brace, seat support 1-21	end cap, motor 8-3	hold-down, battery, 12-volt 6-17
C-type stop ring 5-7	equalizer rod 4-7	holder, object 1-3
cup, spring 4-9	equalizer, brake cable 4-7	housing
cushion, shock absorber 5-15	extension, spring latch 1-23	nodanig

2-pin <i>6-11</i>	shock absorber cushion 5-15	overload bumper spacer 5-15
3-pin 6-11, 6-13, 8-3	steering column rebuild 5-3	n
4-pin 6-13	tune-up 10-9	Р
6-pin 6-19	knob, light switch 6-7	pad
differential 7-3	Ē	accelerator pedal 4-9
hub 5-13	L	brake pedal 4-5
hub and spindle 5-13	latch, park brake 4-5	park brake 4-5
hub, front 5-13	L-bracket, motor 8-3	wear <i>1-17</i>
hubcap 5-13	leaf spring 5-11, 5-15	paint, touch-up 10-7
hydraulic brake adjuster 10-7	light	panel, instrument 6-7
hydrometer 10-7	battery 6-7	park brake latch 4-5
I	light switch 6-7	park brake pedal 4-5
	light switch knob 6-7	park brake rod sleeve 4-5
idler gear, differential 7-3	link, rack and pinion drag 5-7	park brake spacer 4-5
indicator, battery condition, 48-volt 6-7	link, rod 1-23	park brake torsion spring 4-5
input shaft 7-3	liquid gasket 7-3, 10-7	pawl 4-5
instrument panel 6-7	lubricant, dry moly 10-7	pedal, accelerator 4-9
intermediate shaft 7-3	lubricant, moly-teflon 8-3, 10-7	pedal brake 4-5
Intermediate steering shaft 5-3	lug nut 2-3	pedal, park brake 4-5
internal retaining ring pliers 10-7	lug stud 5-13, 7-3	pinion, steering 5-7
IQ display module (IQDM) 10-7	lug, compression 6-19	piston ring compressor 10-9
	NA.	piston ring pliers 10-9
J	M	pivot support bearing 4-9
J-bolt 6-17	magnet, speed sensor 8-3	plate
joint	mat, floor 1-3	backing (brake) 4-3 . body kick 1-17
ball 4-5, 5-9	MCOR 6-11	component mounting 6-19
left-hand thread ball 5-7, 5-9	mechanism, brake adjusting 4-3	cover 8-3
jounce bumper 5-15	meter, volt ohm 10-11	front spring retainer 5-11
17	module	hinge 1-17, 1-19
K	calibration test 10-3	receptacle backing 6-15
key 6-7	communication display 10-5	spring mounting 5-11
key switch 6-7	moly-teflon lubricant 10-7	pliers
keyswitch nut 6-7	motor 48-volt IQ <i>8-3</i>	Internal retaining ring 10-7
kingpin 5-11	motor brush kit 8-3	piston ring 10-9
kit	motor brush spring kit 8-3	retaining ring 10-9
2-pin housing 6-11	motor bumper 8-3	plug
3-pin housing 6-11, 6-13, 8-3	motor end cap 8-3	4-pin 6-13
4-pin housing 6-13 6-pin housing 6-19	motor L-bracket 8-3	6-pin <i>6-19</i>
accelerator pivot rod 4-9	motor magnet, speed sensor 8-3	driven clutch puller 10-5
brake cable 4-7	motor speed controller 6-19	press weldment 10-5
brake pedal 4-5	motor speed sensor 8-3	protector spray, battery terminal 10-3
brake pedal 4-5 brake pedal adjustment tool 10-3	motor speed sensor kit 8-3	puller
brake shoe retainer 4-3	motor terminal hardware kit 8-3	bearing 10-3
front hub replacement 5-13	mounting block, brake 4-5	clutch 10-3
IQ display module (IQDM) 10-7	-	drive clutch 10-5
motor brush 8-3	N	drive clutch hub 10-5
motor brush spring 8-3	nerf bar 1-15	driven clutch cam 10-5
motor cover plate 8-3	non-skid tape 1-15	flywheel 10-7
motor speed sensor 8-3	nut, keyswitch 6-7	seal 10-9
motor terminal hardware 8-3	nut, lug 2-3	special use tool 10-9
nerf bar 1-15	· -	.
park brake latch 4-5	0	R
park brake pedal 4-5	object holder 1-3	rack and pinion drag link 5-7
shock absorber 5-15	onboard computer 6-19	rack guide pressure spring 5-7

rack, steering 5-7	shackle, rear spring 5-15	steering wheel puller tool 10-9
ratchet, park brake 4-5	shaft	stem, valve 2-3
reamer, valve guide 10-9	input 7-3	stiffener, bed support 1-25
rear shock absorber 5-15	intermediate 7-3	strap, A-plate 5-9
rear spring shackle 5-15	intermediate steering 5-3	stud
receptacle 6-15	steering column 5-3	lug <i>5-13</i> , 7-3
receptacle backing plate 6-15	shock absorber cushion 5-15	support
receptacle, accessory 6-7	shock absorber cushion retainer 5-15	bed 1-21
rectifier diode 9-3	shock absorber, front 5-9	brush guard 5-11
relay, 48-volt 9-3	shock absorber, rear 5-15	cowl 1-3
remover, bearing and oil seal 10-3	shoe, brake 4-3	hinge <i>1-25</i>
resistor assembly 6-19	sleeve	latch link 1-23
retainer	delta A-plate 5-9	seat 1-21
accelerator pedal spring 4-9	park brake rod 4-5	support yoke (steering) 5-7
brake shoe 4-3	snap ring 5-7	support, front body 1-17
cable 1-17	socket 5-7, 5-9	support, seat 1-21
shock absorber cushion 5-15	solenoid, 48-volt 6-19	switch
spring 5-15	spacer	key <i>6-7</i>
retaining ring 5-3	accelerator pivot rod 4-9	light 6-7
retaining ring blers 10-9	headlight 6-9	rocker 6-13
return spring bumper 4-9	overload bumper 5-15	Tow/Run 6-13
reverse buzzer 6-21	park brake 4-5	switch rubber boot 6-13
rim, wheel 2-3	spanner wrench 10-9	SWILLIT TUBBET BOOK 0 70
ring	speed controller 6-19	Т
retaining 5-3	speed controller connector 6-19	· .
snap 5-7	speed controller cover gasket 6-19	tachometer 10-9
ring, C-type stop 5-7	speed controller cover gasket 6-75	tachometer probe, diesel 10-9
rock guard 7-5	speed sensor magnet 8-3	tailgate 1-23
rocker switch 6-13	speed sensor, motor 8-3	tape, non-skid 1-15
rod	spindle 5-13	terminal block 6-19
accelerator pivot 4-9	spindle and hub 5-13	tester, continuity 10-5
equalizer 4-7	spray, battery terminal protector 10-3	thermometer, battery 10-3
hill brake 4-5	spring	thread-forming grease fitting 5-7, 5-9, 5-13
link 1-23	accelerator return 4-9	thrust bearing 5-11
tie 5-9	brake 4-3	tie rod 5-9
rubber bumper 1-11	brake return 4-7	tie wrap 5-7, 6-13, 6-19
Tubber bumper 1-11	brush 8-3	tilt bed catch 1-23
S	leaf <i>5-11</i> , <i>5-15</i>	tire 2-3
	park brake torsion 4-5	tool
safety first card 10-9	rack guide pressure 5-7	accelerator pedal adjustment 10-3
screw, eccentric adjustment 5-11	steering shaft compression 5-3	belt tensioning, starter/generator 10-11
screw, valve clearance adjuster 10-9	spring cup 4-9	brake adjustment 10-3
seal	spring mounting plate 5-11	brake cable release 10-3
bearing 5-3	spring retainer 5-15	brake pedal adjustment 10-3
lip 7-3	steel bushing 1-25, 5-11, 5-15	brake pedal tension 10-3
oil 7-3	steering column 5-3	cam installation 10-3
steering pinion dust 5-7	steering column bearing press tool 10-9	carburetor float level 10-7
vertical socket dust 5-7, 5-9	steering column retaining ring tool 10-9	charger bezel 10-3
seal puller 10-9	steering gear box 5-7	clutch alignment 10-5
sealant 7-3	steering pinion 5-7	cT-wrench 10-5
seat bottom assembly 1-19	steering pinion dust seal 5-7	drive clutch fixed sheave 10-5
seat cover, vinyl 1-19	steering pinion dust sear 5-7 steering rack 5-7	drive clutch holder 10-5
seat gasket 1-19	steering rack 5-7 steering shaft assembly 5-3	drive clutch spider removal 10-5
seat support 1-21	steering shaft compression spring 5-3	driven clutch spring compression base 10-5
seat support cross brace 1-21	steering wheel 5-5	driven clutch spring compression collar
seat, bearing 5-3	steering wheel center 5-5	10-5
sensor, motor speed 8-3	accorning traces octacs or a	,

driven clutch spring compression nut 10-5 yoke, gear 10-7 governor shaft installation 10-7 yoke, support (steering) 5-7 puller, special use 10-9 steering column bearing press 10-9 steering column retaining ring 10-9 steering wheel puller 10-9 transaxle axle seal 10-9 transaxle pinion seal 10-9 transmission 10-9 valve guide driver 10-9 valve seat cutter 10-5 tool kit, clutch 10-5 touch-up paint 10-7 Tow/Run switch 6-13 Tow/Run switch bracket 6-13 transaxle 7-3 transaxle axle seal tool 10-9 transaxle guard 7-5 transaxle housing 7-3 transaxle pinion seal tool 10-9 transformer, battery charger 9-3 transmission tool 10-9 tune-up kit 10-9 T-wrench tool 10-5 U U-bolt 5-15 upper delta clevis 5-11 urethane bushing 1-25, 5-9, 5-11, 5-15 ٧ valve clearance adjuster screw 10-9 valve guide driver tool 10-9 valve guide reamer 10-9 valve seat cutter 10-5, 10-11 valve seat cutter guide 10-11 valve seat cutter tool 10-5 valve seat t-wrench 10-11 valve spring compressor 10-11 valve stem 2-3 vertical socket dust seal 5-7, 5-9 volt ohm meter 10-11 W wear pad 1-17 wedge, bearing puller 10-3 weldment press 10-5 wheel cover 2-5 wheel rim 2-3 wheel, steering 5-5 wire harness 6-5

wrap, tie 5-7, 6-13, 6-19 wrench, spanner 10-9





		•	
		·	