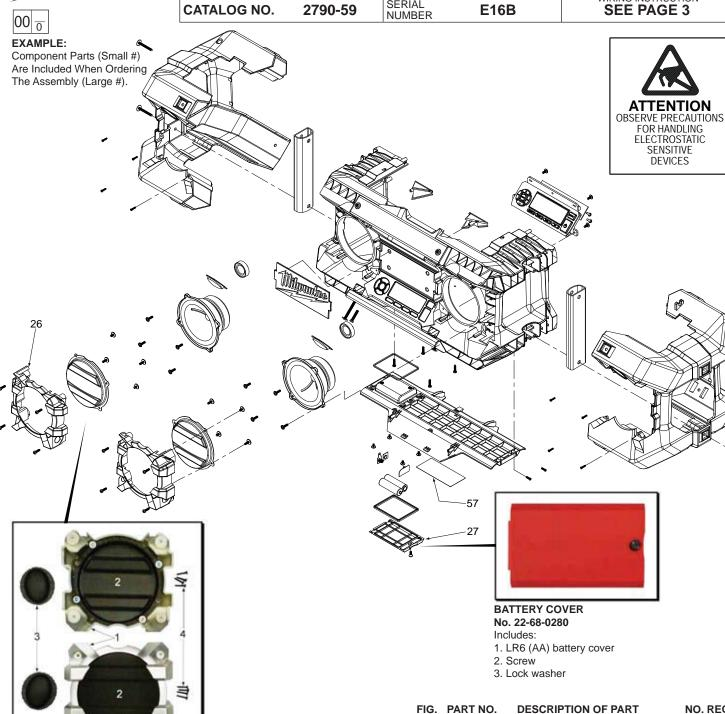
# SERVICE PARTS LIST

## **BULLETIN NO.** 55-49-2791

FOR HANDLING **ELECTROSTATIC SENSITIVE** DEVICES

Milwankee REVISED BULLETIN SPECIFY CATALOG NO. AND SERIAL NO. WHEN ORDERING PARTS DATE 55-49-2790 July 2013 **JOBSITE RADIO** WIRING INSTRUCTION SERIAL CATALOG NO. 2790-59 **E16B SEE PAGE 3** NUMBER



### FRAME-GRILL KIT No. 43-40-0675

Kit includes:

- 1. Left and right plastic frames
- 2. Inner metal grills (assembled to plastic frames as shown in picture)
- 3. Tweeter grills
- 4. Eight screws to secure the plastic frames to radio

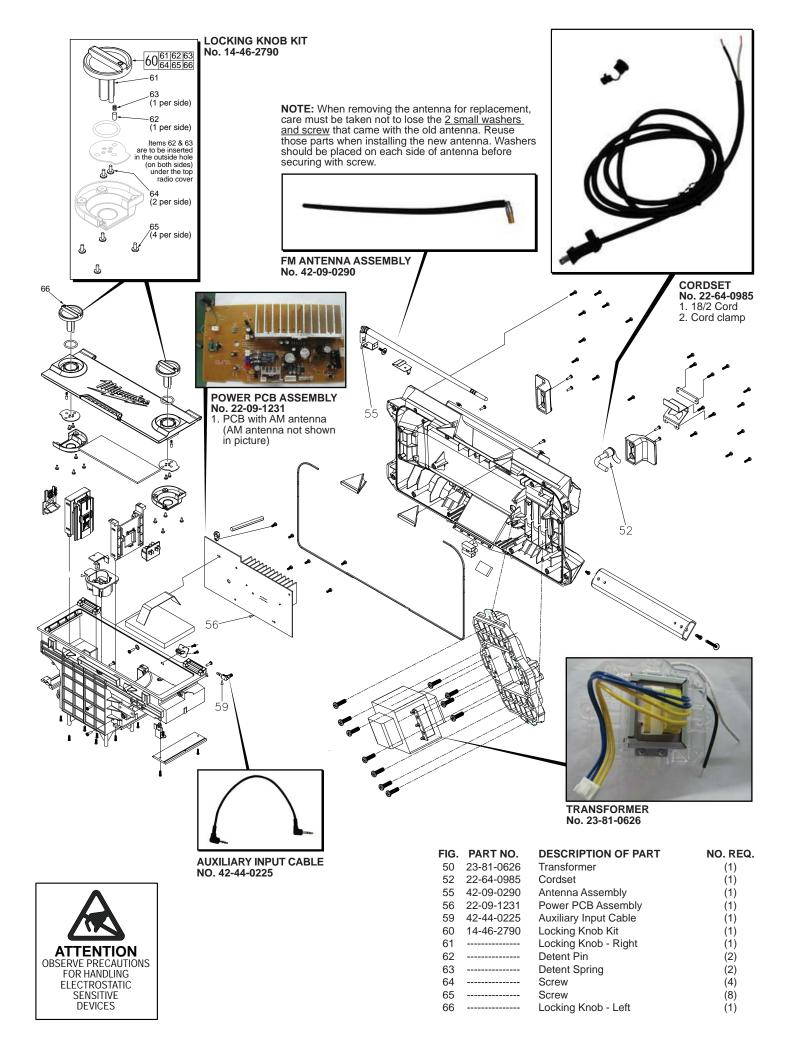
26 43-40-0675 Frame Grill Kit (1) 27 22-68-0280 Battery Cover with Screw (1)


Service Nameplate Kit (1)

### FIG. **NOTES**

A clean, dry surface is essential for proper performance for 57 any adhesive system. The area intended for application of any adhesive label or nameplate must be prepared by cleaning with isopropyl alcohol. The solvent is to be applied with a clean, lint free applicator and the surface allowed to dry before applying the label or nameplate.

NO. REQ.





Connector ports on PCB Assembly are color coded to correspond with the colored wire of the three different voltage wire harnesses.