SERVICE PARTS LIST

Milwaukee

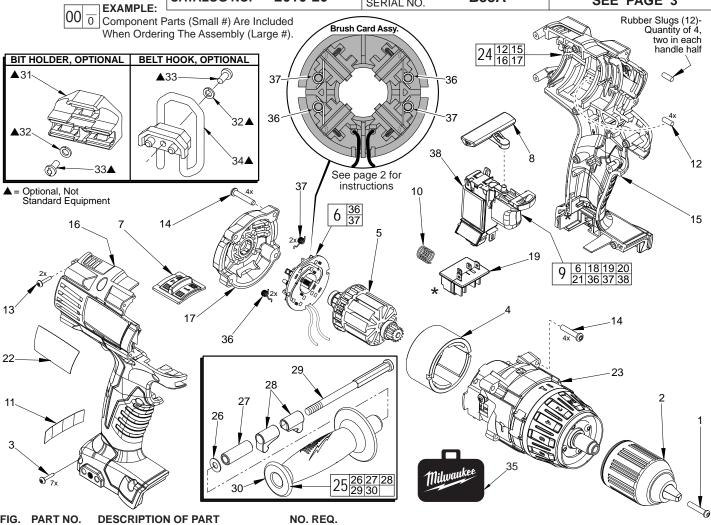
SPECIFY CATALOG NO. AND SERIAL NO. WHEN ORDERING PARTS

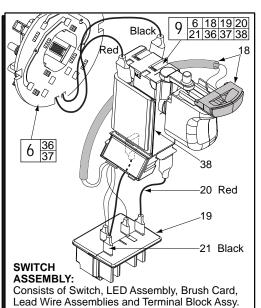
18 VOLT MAGNUM 1/2" DRIVER-DRILL

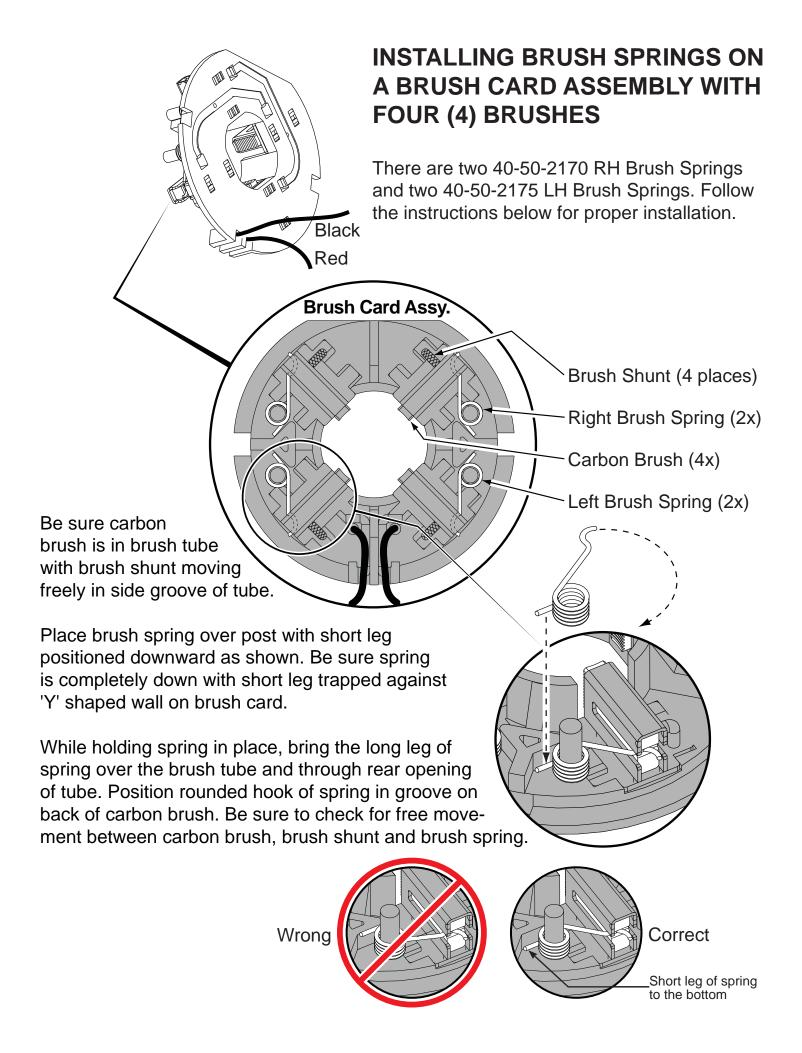
STARTING SERIAL NO 2610-20 **B53A** CATALOG NO.

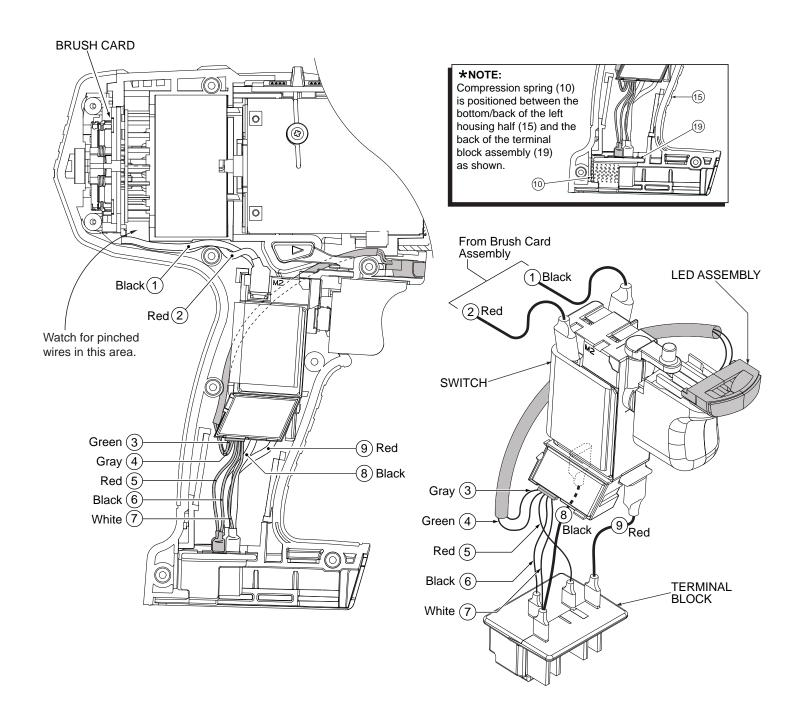
REVISED BULLETIN DATE Feb. 2011

> WIRING INSTRUCTION SEE PAGE 3









| WIRING SPECIFICATIONS | | | | |
|--|---------------|--------------------|--------|---|
| Wire No. | Wire Color | Origin or Gauge | Length | Terminals, Connectors and 1 or 2 End Wire Preparation |
| 1 | Black | | | Component of the Brush Card Assembly. |
| 2 | Red | | | Component of the Brush Card Assembly. |
| 3 | Green | | | Component of the LED Assy./Switch Assembly. |
| 4 | Gray | | | Component of the LED Assy./Switch Assembly. |
| 5 | Red | | | Component of the LED Assy./Switch Assembly. |
| 6 | Black | | | Component of the LED Assy./Switch Assembly. |
| 7 | White | | | Component of the LED Assy./Switch Assembly. |
| 8 | Black | | | Component of the Switch Assembly. |
| 9 | Red | | | Component of the Switch Assembly. |
| BULK LEAD WIRE - BULLETIN NO. 58-01-0003 | | | | |